

LED Link-Light Installation

5W LED Link-Light / 8W LED Link-Light / 11W LED Link-Light / 15W LED Link-Light









Safety Warning:


- Before installation, ensure that you have switched off the mains power supply and the circuit supply has been isolated
- The LED Link-Light is designed for indoor use and dry place application only
- The LED Link-Light is not supplied with a standard UK plug It can be wired directly to a circuit by a qualified electrician, or a standard UK 3 Amp plug can be fitted
- Installation of this LED Link-Light must be carried out by a qualified electrician and in accordance with current **IEE Regulations**
- Ensure that the total load on the circuit will not exceed the rating of the circuit cable, fuse, or circuit breaker
- The LED Link-Light is double-insulated Class II and does not require an earth
- The LED Link-Light contains built-in LEDs that cannot be replaced

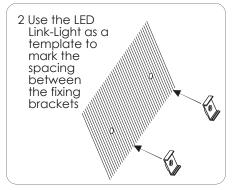
DIMENSIONS & MAX. NUMBER OF CONNECTING LED LINK-LIGHTS:

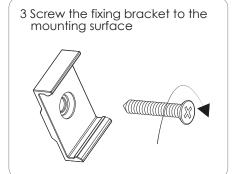


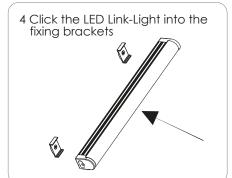
	L	W	Н	Maximum number of Connected LED Link-Lights
LED Link-Light 5W	308mm	225mm	36mm	30
LED Link-Light 8W	582mm	225mm	36mm	15
LED Link-Light 11W	882mm	225mm	36mm	10
LED Link-Light 15W	1182mm	225mm	36mm	8

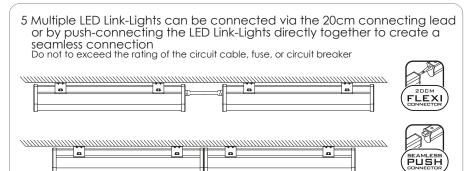
INSTALLATION:

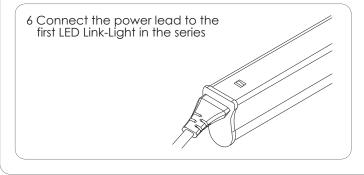


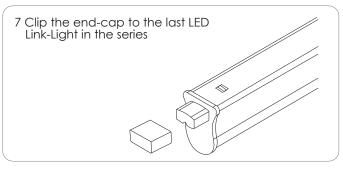












Please retain these instructions for future reference.

Diagrams are for information only - please refer to a qualified electrician.

Crompton Lamps shall not be held liable for improper installation or operation of the luminaire in circumstances where procedures and specifications have not been followed correctly. If you have any uncertainty about the installation or usage of the LED Link-Light, please consult Crompton Lamps on the details below.

We have valued our reputation since 1878, why risk yours with anyone else?

Tel: +44 (0)1274 657 088 Fax +44 (0)1274 657 087 Email: lamps@cromptonlamps.com Web: www.phoebeLED.com