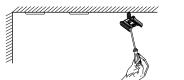


PHOEBE LED MINI LINK-LIGHTS INSTRUCTIONS RELEVANT TO PHOEBE LED MINI-LINK LIGHT RANGE OF PRODUCTS ONLY

THANK YOU for buying this PHOEBE LED product. To help ensure this luminaire gives complete satisfaction please only use it according to the following instructions, and then pass the instructions to the appropriate person for retention and future reference.

How to Affix the Mini Link-Lights Using Mounting Brackets



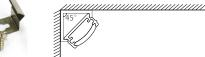
1. Affix bracket to mounting surface using the supplied screws



2. Place each bracket in line to hold the bar/switch as required



2. Align the bar/Switch to the bracket and push into place



45° Mounting Bracket

A Variety of Connectors are Available for use with the Mini-Link Light

Standard Mounting Bracket

Please Note:

Connectors need to be installed with power flowing in direction as indicated by arrow. Failure to do so may cause power interruuption to next Mini Link-Light in series.

For Clear connector, please match ridge on side with ridge on Mini Link-Light for correct fitting and power flow.



▲ 5075 2 Way Connector left Enables user to Connect 2 Mini Link-Lights to turn Left 90°



▲ 5099 3 Way Connector Enables user to Connect 3 Mini Link-Lights in a T-Section



▲ 5082 2 Way Connector Right Enables user to Connect 2 Mini Link-Lights to turn Right 90°



▲ 5015 4 Way Connector Enables user to Connect 4 Mini Link-Lights in a Cross-Section

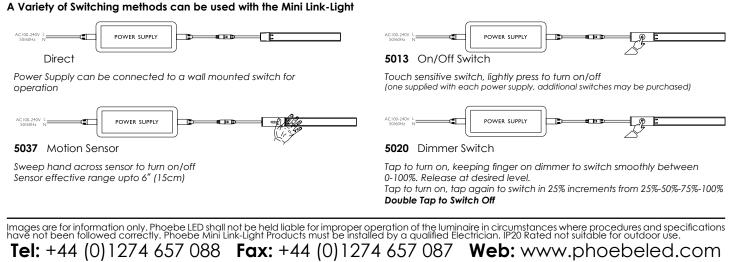


▲ 5112 L-Shaped Connector Enables user to Connect 2 Mini Link-Lights 90° on a Vertical Axis



Clear Connector

Enables user to Connect 2 Mini Link-Lights together (one supplied with each Mini Link-Light)



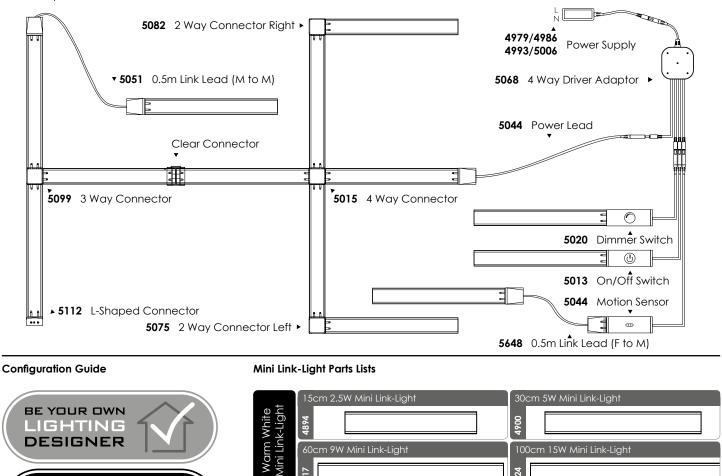
Mini Link-Lights can be configured for the users needs

See example below

CHOOSE

COLOUR & LENGTH

YOUR



15cm 2.5W Mini Link-Light

White Mini Link-Ligh[.]

Cool

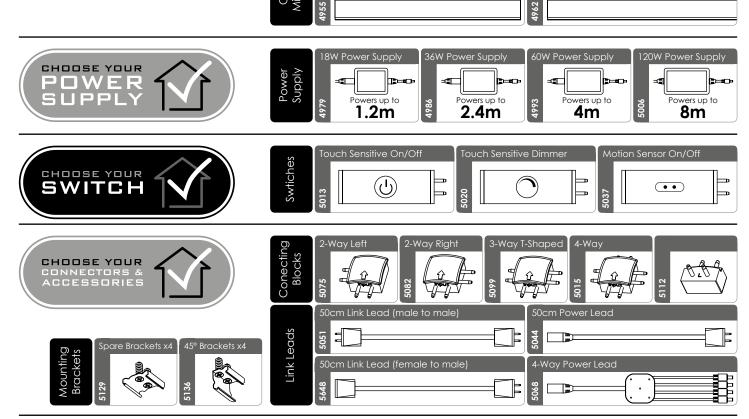
4931

4924

4948

30cm 5W Mini Link-Light

100cm 15W Mini Link-Ligh



Images are for information only. Phoebe LED shall not be held liable for improper operation of the luminaire in circumstances where procedures and specifications have not been followed correctly. Phoebe Mini Link-Light Products must be installed by a qualified Electrician. IP20 Rated not suitable for outdoor use. Tel: +44 (0)1274 657 088 Fax: +44 (0)1274 657 087 Web: www.phoebeled.com