





Working With Crompton Lamps

Founded in 1878, Crompton Lamps has always been at the forefront of lighting innovation, from installing some of the earliest recorded electrical lights to manufacturing and distributing today's modern lighting solutions.

Projects



Experienced Team

Our management team has amassed 50+ years of working within the lighting and electrical industries. This valuable experience plays a vital role in providing the right business direction, product selection and leadership.



Next Day Delivery Service

We offer a competitive and comprehensive Next Day delivery service for orders placed Monday - Friday before 4pm. We are committed to providing a fast and reliable delivery service that customers can depend on.



Dedicated After Sales and Customer Service

Customer service has always been our priority. We want to ensure customers have the best possible experience when working with us. A key part of our service is providing strong after-sales care through our sales and customer service teams.



Broad Range of Lamps, Fittings and Technologies

We offer a complete lighting solution for a variety of applications. We understand that LED technology is the present and future of lighting but we still know the value and marketplace importance of traditional lighting technologies.



Large Stock Holding

Our UK warehouse has stock-holding of circa. £3 million. This ensures we have the products customers need ready to be picked, packed and despatched, day after day, week after week.



Online Portal and Ordering

Our online store and website allows customers to quickly login and receive services that include online ordering, view order history, real-time stock availability and prices, marketing material and detailed product information.



In-house Quality Control and Testing

We have built a strong reputation for quality and remain dedicated to providing customers with the highest standard products. We test all products in our on-site lab and testing facilities, giving us full confidence in our marketplace products.



Aston Villa Football Club



Scottish Exhibition Center



Leeds Minster

Our proud and successful history ensures a wealth of knowledge and experience. Our lamps and fitting

ranges are the ideal choice for a wide range of commercial lighting projects and can be found installed

up and down the country. If you have a project you believe we can assist you with, then please contact us.



Thruxton Motorsport Centre

Tel: 01274 657 088

Email: sales@cromptonlamps.com **Web:** www.cromptonlamps.com





LED Fittings

LED Downlights



Orphica LED Commercial Downlight	10
Firesafe LED Downlight	14
Firesafe LED Smart Downlight	18
Spectrum LED RGB Downlight	22
Atlanta Universal Fit LED Downlight	26

LED Floodlights



LED Battens



Photius LED IP42 Integrated Batten	30
Oracle LED IP20 Integrated Batten	34
Lykos LED IP65 Integrated Batten	38

LED Flexi-Strip Kits

Atlas LED Commercial Floodlight Atlas Mini LED Slim-line Floodlight

LED Flexi-Strip 5 Meter Kit

Intelligent Dimmer Switch

Smart Relay Switch



LED Panels



Galanos Arteson LED Backlit Panels

LED Emergency Range





LED Bulkheads



Melana LED Round Bulkhead 46 50 Savoca LED Internal Ceiling Light

Lighting Controls



LED High Bay



Keto LED High Bay

5

58

66

90

LED Lamps

LED Smart Lamps



102
103
104
105





LED Tubes

LED Filament Lamps



LED Clear Dimmable GLS Filament	106
LED Clear Candle/Round Filament	107
LED Clear Dimmable Bent-tip Candle Filament	108
LED Pearl Dimmable GLS Filament	109
LED Pearl Candle/Round Filament	110
LED Silver Crown GLS Filament	111
LED Antique ST64 & Globe Straight Filament	112
LED Antique Spiral Filament	113

134	LED PLL Direct to Mains
135	LED Double Ended Tubular
136	LED Dimmable AR111 with Driver
137	LED R7s Linear
138	LED GX53





LED Thermal Plastic Lamps



LED Thermal Plastic Non-dimmable GLS	114
LED Thermal Plastic Dimmable GLS	115
LED Thermal Plastic Non-dimmable Candle	116
LED Thermal Plastic Dimmable Candle	117
LED Thermal Plastic Non-dimmable Round	118
LED Thermal Plastic Dimmable Round	119
LED Thermal Plastic Reflectors	120
LED Thermal Plastc 110V GLS Special Purpose	121

139	LED G4 Capsule
139	LED G9 Capsule



140	LED Filament Cooker Hood
140	LED Fridge/Pygmy/Sign

LED Appliance Lamps



LED GU10 Lamps



141 LED PAR30141 LED PAR38

LED PAR Lamps



LED MR11/MR16 Lamps





LED MR16	128
LED MR11	129



LED Colour Lamps





POS & Promotional

Modular POS Display



Modular POS 144

148 LED Smart Light Display

LED Smart Range Display



Downlight POS Display



Foamex Downlight Display

146

148

LED Light Bar Display

LED Light Bar Display



4-Tier Display Unit



4-Tier Cardboard Display Unit

147

149

Promotional Items

Promotional Items

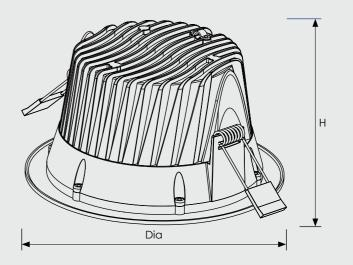




ORPHICA

Recessed Commercial LED Downlight Featuring Replaceable Driver





ORPHICA COMMERCIAL LED DOWNLIGHT

Recessed LED Downlight with Replaceable Driver



Quickly Change The Replaceable Driver

All Orphica's in the range have a replaceable driver with quick connection for fast and hassle-free installation.



Not suitable for dimming.

Replaceable Driver

The replaceable driver can be changed for one that better suits your lighting needs.

Quick Connect

The Orphica has been developed with easy installation in mind and features a quick connector for easily changing drivers.

Reflective Cone

All Orphica's in the range feature a reflective cone designed to maximise light output from the recessed LED light source.

IP44 Rated

The IP44 rating makes the Orphica range perfectly suited for a variety of indoor commercial environments and conditions.

Low Glare

The Orphica range emit low glare, providing more comfortable lighting conditions for employees, customers or visitors.





Manufacturers Warranty



On-Site Warranty



Applications

With it's IP44 rating, reflective cone and recessed design, the Orphica is ideally suited for a wide variety of commercial applications such as hotels, stores, offices and replacing both single and twin PL downlights.

Reflective Cone

The reflective cone ensures that the recessed LED light source emits maximum light output without loss of quality.

IP44 Rated

Featuring a rating of IP44, the Orphica range is suitable for use in bathroom zones 2 and 3.









34W

24W

8W 14W

DALI and Emergency Driver options also available. Please ask the sales team for more information.

Product Code	Watts (W)	Volts (V)	Colour Appearance		Lumens Lumens	Lumens	Efficiency (lm/W)	Beam Angle		[Dimen: (mn		Order Qty
					(lm)	(lm)			Dia	Н	Cutout ø		
Single Ca	rton												
14985	8	240	Cool White	4000	720	780	90lm/W	65°	102	74	90	1	
14992	14	240	Cool White	4000	1330	1480	95lm/W	65°	140	74	120	1	
15005	24	240	Cool White	4000	2360	2680	98lm/W	75°	180	96	150	1	
15012	34	240	Cool White	4000	3560	3960	105lm/W	75°	230	129	200	1	

Tel: 01274 657 088

Email: sales@cromptonlamps.com **Web:** www.cromptonlamps.com





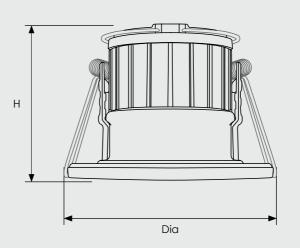


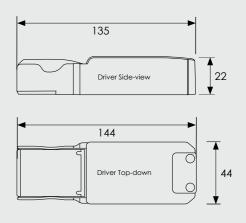
- 50,000 hours long life maintenance free operation
- 30, 60 & 90 minute fire rated Fully compliant and certified to BS476 Parts 21 and 22
- Tri-colour selection-switch under front bezel to quickly and easily set to either 3000K warm white, 4000K cool white or 6500K daylight colour temperature
- Dimmable Compatible with most LED dimmers
- Features insulation guards for added ventilation and safety to prevent the Firesafe from being covered by insulation material
- Supplied with separate tool-less loop-in/loop-out constant current driver for quick and easy installation
- Includes 2x quick change bezels in White and Satin Nickel, polished chrome bezel available separately
- IP65 rated
- Constructed from die-cast aluminium
- Instant full light

FIRESAFE

Firesafe All-In-One LED Downlight IP65 and Fire-Rated







FIRESAFE IP65 FIRE-RATED DOWNLIGHT

All-In-One Dimmable Downlight







Easy Access Colour Select Switch

The easy access switch is located behind the quick-change magnetic bezel.







Loop-In/Loop-Out

The separate tool-less, quick install loop-in/loop-out constant current driver can be installed during the first phase of a new build or re-wiring project.

Fire Rated

30, 60 & 90 minute fire rated. Fully compliant to BS476 Parts 21 and 22.

IP65 Rated

Suitable for use in bathrooms zone 1-2 and outdoor wet weather use. Complete protection against contact dust.

Dimmable

Featuring a smooth dimmable operation. Designed to ensure compatibility with most LED dimmers.

Easy Install

The quick install loop-in/loopout constant current driver can be installed during the first phase of a new build or re-wiring project.

Insulation Guards

The adjustable guards prevent the Firesafe from being covered by insulation, improving ventilation and increasing safety.















Manufacturers Warranty



On-Site Warranty









Interchangeable Bezels

Each Firesafe is supplied with white and brushed nickel effect twist-on interchangeable stylish bezels. (Chrome available separately).







Insulation Guards

The adjustable guards prevent the Firesafe from being covered by insulation, improving ventilation and increasing safety.

Product Code	Watts (W)	Volts (V)	Colour Appearance	Colour Temp (K)	Useful Lumens	Total Lumens	Efficiency (lm/W)	Beam Angle							Order Qty
					(lm)	(lm)			Dia	Н	Cutout ø				
Single Ca	Single Carton														
12639	8.5	240	Warm/Cool/Daylight	3000/4000/6500	650	700	76lm/W	60°	89	65	70-72	1			
12646-10	Ontio	onal Ch	nrome Bezel - 10 Pack						89	5		1			

Installation may require advice from a qualified person. Part L Compliant of UK Building Regulations. Part B Compliant BS476 Parts 21 and 22. Suitable for 30 minute 600mm/15mm single layer Standard Wallboard,

60 minute 600mm/12.5mm twin layer Fireboard and 90 minute 450mm/15mm twin layer Fireboard ceilings.

Dimmer compatibility: https://www.cromptonlamps.com/Catalogue/Phoebe-LED/Downlights/Fire-Rated-Downlights/Firesafe/Firesafe-All-in-One-Integrated-LED-Downlight-Dimmable-85W-3000K-4000K-6500K-12639

Tel: 01274 657 088

Email: sales@cromptonlamps.com Web: www.cromptonlamps.com







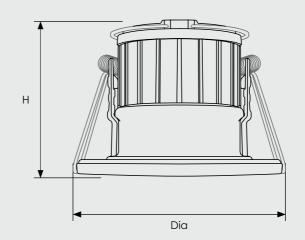
- Connects wirelessly with your home network, no bridge device required
- Home hub compatible
- Smart device compatible, Tuya Smart app required
- 30, 60 & 90 minute fire rated Fully compliant and certified to BS476 Parts 21 and 22
- Tuneable white 2700K Warm White to 6500K Daylight
- Dimmable Via App or home hub
- 50,000 hours long life maintenance free operation
- Features insulation guards for added ventilation and safety to prevent the Firesafe from being covered by insulation material
- Supplied with separate tool-less loopin/loop-out constant current driver for quick and easy installation
- Includes 2x quick change bezels in White and Satin Nickel, polished chrome bezel available separately
- IP65 rated
- Constructed from die-cast aluminium
- Instant full light

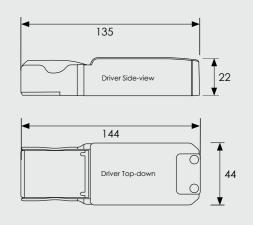
FIRESAFE SMART

Firesafe Smart All-In-One LED Downlight Voice and App Controlled Downlight









FIRESAFE SMART FIRE-RATED DOWNLIGHT

All-In-One Smart Voice Control Dimmable Downlight



App Store

Compatible with Google Home and Amazon Echo

Voice and App Control

Control lights with the touch of a screen or by voice command. Effortlessly instruct lights to turn-on/off, dim down, increase the brightness or change colour temperature.





Google Play

Custom Lighting Schemes and Commands

Create and store custom lighting schemes and commands to be used when you need them.







Requires WIFI 2.4 GHz 802.11b/g/n and Tuya app for set-up. Dimmable via voice control or app. Not compatible with a physical dimmer.

Fire Rated

30, 60 & 90 minute fire rated. Fully compliant to BS476 Parts 21 and 22.

IP65 Rated

Suitable for use in bathrooms zone 1-2 and outdoor wet weather use. Complete protection against contact dust.

Voice or App Control

Lights can be controlled individually or as a group, allowing them all to be controlled as one via voice command or app.

Easy Install

The quick install loop-in/ loop-out constant current driver can be installed during the first phase of a new build or re-wiring project.

Insulation Guards

The adjustable guards prevent the Firesafe from being covered by insulation, improving ventilation and increasing safety.
















Manufacturers Warranty



On-Site Warranty







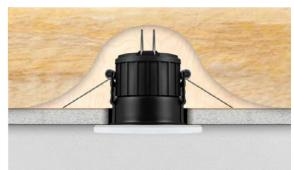


Interchangeable Bezels

Each Firesafe is supplied with white and brushed nickel effect twist-on interchangeable stylish bezels. (Chrome available separately).







Insulation Guards

The adjustable guards prevent the Firesafe from being covered by insulation, improving ventilation and increasing safety.

Product Code	Watts (W)	Volts (V)	Colour Appearance	Colour Temp (K)	Useful Lumens	Total Lumens	Efficiency (Im/W)	Beam Angle	I	Dimens (mm		Order Qty
					(lm)	(lm)			Dia	Н	Cutout ø	
Single Co	arton											
12851	8.5	240	Warm/Cool/Daylight	2700-6500	650	700	76lm/W	60°	89	65	70-72	1
12646-10	Opti	onal Ch	nrome Bezel - 10 Pack						89	5		1

Installation may require advice from a qualified person. Part L Compliant of UK Building Regulations. Part B Compliant BS476 Parts 21 and 22. Suitable for 30 minute 600mm/15mm single layer Standard Wallboard, 60 minute 600mm/12.5mm twin layer Fireboard and 90 minute 450mm/15mm twin layer Fireboard ceilings.

Tel: 01274 657 088

Email: sales@cromptonlamps.com **Web:** www.cromptonlamps.com





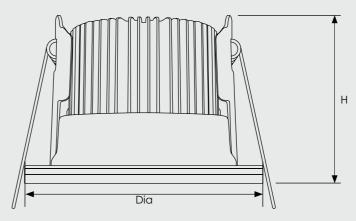


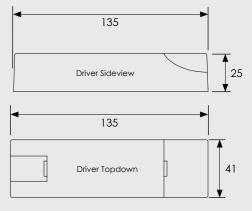
SPECTRUM

Spectrum LED Fire-Rated Downlight RGB Colour Change Halo









SPECTRUM LED DOWNLIGHT

Twin Light output All-In-One Wifi Downlight






Twin Light Outputs

The twin light outputs can be used together or independently. The spotlight features tuneable white colour temperature (2200-6500) and the Halo rim can have a selected static colour or cycle through the full RGB colour spectrum.

App Control

The twin light outputs can easily be controlled via app control. Quickly change the RGB colour rim or adjust the colour temperature of the main light output with the swipe of a finger.



Fire Rated

30, 60 & 90 minute fire rated. Fully compliant to BS476 Parts 21 and 22.

IP65 Rated

Suitable for use in bathrooms zone 1-2 and outdoor wet weather use. Complete protection against contact dust.

Dimmable

Fully dimmable spotlight and halo light. Both lights can be easily dimmed via the impressive and popular Tuya App.

Easy Install

The Spectrum is supplied with a tool-less loop-in/ loop-out connector, saving valuable time and making installation fast and easy.

App Control

Control the tuneable spotlight and RGB Halo Rim quickly and easily with a simple swipe of the finger using the Tuya App.
















Manufacturers Warranty



On-Site Warranty



New Features

New features included on the new wifi enabled model include the ability to sync your music to the RGB colour changing rim, set-up events to automatically turn-on/off, colour change, or dim lights accordingly to time/day schedule.







Interchangeable Bezels

Each Spectrum is supplied with three quick-change magnetic bezels that include white, chrome and aluminium effect.



Gloss Black and Antique Brass bezels available separately.



Product Code	Code (W)	Volts (V)	Colour Appearance Inner/Outer	Colour Temp (K)	Useful Lumens	Total Lumens	Efficiency (lm/W)	Beam Angle	[Dimens (mm		Order Qty	
					(lm)	(lm)			Dia	Н	Cutout ø		
Spectrum	n Downl	ight - S	ingle Carton										
9417b	10	240	CCT/RGB	2200-6500	650	890	65lm/W	40°	80	55	67-70	1	
Spectrum	Spectrum Optional Bezels - Single Carton												
10505	Gloss	Black E	Bezel		80			1					
10512	Antiqu	Je Bras	s Bezel		80			1					

Installation may require advice from a qualified person. Part L Compliant of UK Building Regulations. Part B Compliant BS476 9417b - not suitable for insulation over the driver

Parts 21 and 22. Suitable for 30 minute 600mm/15mm single layer Standard Wallboard, 60 minute 600mm/12.5mm twin layer Fireboard and 90 minute 450mm/15mm twin layer Fireboard ceilings.

Tel: 01274 657 088

Email: sales@cromptonlamps.com **Web:** www.cromptonlamps.com



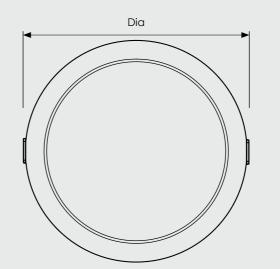




ATLANTA

Atlanta Universal Fit LED Downlight Available in 18.5W & 6.5W







ATLANTA UNIVERSAL FIT LED DOWNLIGHT

Adjustable Universal Fit Slim-line Downlight



Fits Any Recess


The unique bracket enables the Atlanta to fit most ceiling cut-outs and provides uniformity on projects where various cut-out sizes are likely to be encountered.



18.5W bracket adjusts from 65mm to 205mm



6.5W bracket adjusts from 65mm to 102mm





Slim-line Design for Recessed or Surface Mounting

The Atlanta features a sleek, slim style and compact design with a height of just 15mm for both models. The adjustable clips can be removed allowing the Atlanta to be easily and quickly surface mounted using the robust steel fixing bracket.



Building Regulations

Both the 6.5W and 18.5W models fully comply with building regulations B2.

IP20 Rated

The Atlanta has an IP20 rating making it suitable for indoor use in areas such as corridors, reception areas or stairwells.

Dimmable Models

Featuring a smooth dimmable operation. Designed to ensure compatibility with most LED dimmers.

Adjustable Bracket

To keep installation fast and easy the adjustable bracket has an engraved scale guide ensuring clips are adjusted to correct size.

Flicker-Free

The quality on-board driver ensures the Atlanta emits flicker-free light, helping to eliminate eye-strain and headaches.









Cool







Manufacturers Warranty



On-Site Warranty



Dimmable and Non-dimmable Options

The dimmable models are compatible with both leading and trailing edge dimmers.



Emergency Conversion Pack

Convert the Atlanta Universal Downlights into emergency versions. The pack features a 3-hour run-time, removable end-caps and quality NiMH battery. (For Non-dim Atlanta models only).

- 3-hour run-time
- NiMH battery
- Removable end caps for easy wiring
- For Atlanta Downlight range only
- 24 hour charge time



Emergency Battery Warranty



Product Code	Watts (W)	Volts (V)	Colour Appearance	Colour Temp (K)	Total Lumens	Efficiency (lm/W)	Beam Angle		Dimensi (mm)		Order Qty	
					(lm)			Dia	Н	Cutout ø		
Non-Dimma	ıble - Sing	le Carton	1									
10536	18.5	240	Warm White	3000	1550	84lm/W	120°	230	15	63.5-203	1	
10543	18.5	240	Cool White	4000	1600	86lm/W	120°	230	15	63.5-203	1	
Dimmable - Single Carton												
12172	6.5	240	Warm White	3000	440	68lm/W	120°	120	15	63.5-102	1	
12189	6.5	240	Cool White	4000	460	71lm/W	120°	120	15	63.5-102	1	
12196	18.5	240	Warm White	3000	1550	84lm/W	120°	230	15	63.5-203	1	
12202	18.5	240	Cool White	4000	1600	86lm/W	120°	230	15	63.5-203	1	
Emergency	Conversion	n Pack -	Single Carton									
RBF230/4/M3			Dimensions (mm) = C	ompact - 270m	m x 68mm	, Extended -	515mm >	(42mm			1	

Dimmable model is compatible with most LED dimmer switches. Emergency conversion pack suitable for Non-dimmable models only

Tel: 01274 657 088

Email: sales@cromptonlamps.com **Web:** www.cromptonlamps.com





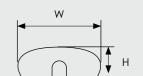


PHOTIUS

Photius Integrated LED Batten IP42 High Efficiency Batten







PHOTIUS INTEGRATED LED BATTEN

IP42 Flicker-free Tri-colour Select LED Batten



3-Hour Emergency Model

- Discharge ≥ 3 Hours at 960lm
- 24 hours charge time
- Built-in emergency test-function



Emergency Battery Warranty

Microwave Sensor Model

- 6m max detection range
- 5secs 10min hold time
- 120° detection angle
- Easy access module for quick adjustment to sensor settings



Suspension and Surface Mountable

The Photius has a sleek, slim style and compact design with a height of just 36mm and is suitable for suspension or surface mounting.

1 meter suspension kit included

Not suitable for dimming.

Slim & Stylish Design

The Photius has a slim and sleek design, offering both style and quality light.

IP42 Rated

The IP42 rating makes the Photius perfectly suited for a variety of indoor office work environments and conditions.

High Efficiency


The Photius offers high efficiency at 120lm/W, combining efficiency with performance, style and easy installation.

Flicker-Free

A key feature of the Photius is that it emits flicker-free light, helping to create a more comfortable lighting environment.

Tri-Colour Selection

The easy access switch allows the colour temperature to be quickly changed between 3000K, 4000K or 6000K.






Manufacturers Warranty



On-Site Warranty



Quick and Easy Installation

Standard and microwave sensor feature quick 3-way terminal block for quick installation.

The emergency model features 4-way terminal block for quick installation and continuous live feed.



Easy Access Switch

The end cap can be removed to allow fast access to the colour changing switch.



Product Code	Watts (W)	Volts (V)	Product Description	Colour Temp (K)	Total Lumens	Efficiency (lm/W)	Beam Angle	D	imensic (mm)	ons	Order Qty
					(lm)			W	Н	L	
Standard -	Single C	arton									
12219	40	240	4ft Standard	3000/4000/6000	4800	120lm/W	120°	80	36	1190	1
12240	60	240	5ft Standard	3000/4000/6000	7200	120lm/W	120°	80	36	1490	1
Microwave	e Sensor*	- Single	Carton								
12226	40	240	4ft Microwave Sensor	3000/4000/6000	4800	120lm/W	120°	80	36	1190	1
12257	60	240	5ft Microwave Sensor	3000/4000/6000	7200	120lm/W	120°	80	36	1490	1
3-Hour Em	ergency ¹	** - Single	e Carton								
12233	40	240	4ft Emergency Sensor	3000/4000/6000	4800	120lm/W	120°	80	36	1190	1
12264	60	240	5ft Emergency Sensor	3000/4000/6000	7200	120lm/W	120°	80	36	1490	1

^{*6}m Detection range. 5s-10min Hold time 5-∞ lum light sensor Instant off or 20% light output after hold time when sensor not triggered. 30s-∞ dimming level hold.

Tel: 01274 657 088

Email: sales@cromptonlamps.com **Web:** www.cromptonlamps.com





^{**} Emergency Discharge ≥ 3 Hours at 960lm, 24 hour charge time required. Built in Emergency test function. Fitted with a 4 Way Terminal block for Permanent Live.




- Constructed from robust steel body with Polycarbonate diffuser
- 3000K/4000K/5700K Tri-Colour Select
- 50,000 hour average life
- 100,000 switching cycles
- Tooless terminal block design
- Flip down end-caps for easy entry to fitting internals/CCT switch
- 120° beam angle
- IP20 rated for indoor use
- Colour rendering index ≥80
- Replaceable battery
- Ambient operating temp. -20°C to 40°C (0°C to 40°C for Emergency versions)
- Available with 3 hour emergency function

ORACLE

Oracle Integrated LED Batten IP20 Fast Install Batten





ORACLE INTEGRATED LED BATTEN

IP20 Easy Installation Tri-colour Select LED Batten



3-Hour Emergency Models

- 3 hours discharge time
- 24 hours charge time
- Available in 4ft, 5ft and 6ft lengths (High Output also available)



Emergency Battery Warranty



High-Output Models

Available in 40W, 60W and 80W



Not suitable for dimming.

Durable Construction

The Oracle features a robust steel construction and shatterproof diffuser.

IP20 Rated

The IP20 rating makes the Oracle perfectly suited for a variety of indoor office work environments and conditions.

Fast Install Terminal

To assist with making installation quick and easy, the Oracle features a 3-way terminal block.

Flip-down End Caps

The Oracle's end caps can be easily flipped down, allowing fast access to the colour changing technology (CCT) switch.

Tri-Colour Selection

The easy access switch allows the colour temperature to be auickly changed between 3000K, 4000K or 5700K.











IP20





Manufacturers Warranty



On-Site Warranty





Easy Access Switch

The Oracle features flip-down end caps allowing quick and easy access to the colour changing technology (CCT) switch. Users can choose and switch between 3000K, 4000K or 5700K.

DALI Driver and PIR plug-in options also available. Please ask the sales team for more information.

Product Code	Watts (W)	Volts (V)	Product Description	Colour Temp (K)	Total Lumens (Im)	Efficiency (lm/W)	Beam Angle	D	imensic (mm)	ins	Order Qty
								W	Н	L	
Standard -	Single C	arton									
14350	20	240	4ft Standard	3000/4000/5700	2000	100lm/W	120°	85	75	1200	1
14374	30	240	5ft Standard	3000/4000/5700	3000	100lm/W	120°	85	75	1500	1
14398	40	240	6ft Standard	3000/4000/5700	4000	100lm/W	120°	85	75	1800	1
Emergency	/ - Single	Carton									
14367	20	240	4ft Emergency	3000/4000/5700	2000	100lm/W	120°	85	75	1200	1
14381	30	240	5ft Emergency	3000/4000/5700	3000	100lm/W	120°	85	75	1500	1
14404	40	240	6ft Emergency	3000/4000/5700	4000	100lm/W	120°	85	75	1800	1
High Outpu	ıt - Single	Carton									
14411	40	240	4ft High Output	3000/4000/5700	4000	100lm/W	120°	85	75	1200	1
14435	60	240	5ft High Output	3000/4000/5700	6000	100lm/W	120°	85	75	1500	1
14459	80	240	6ft High Output	3000/4000/5700	8000	100lm/W	120°	85	75	1800	1
Emergency	High Ou	ıtput - Si	ingle Carton								
14428	40	240	4ft HO Emergency	3000/4000/5700	4000	100lm/W	120°	85	75	1200	1
14442	60	240	5ft HO Emergency	3000/4000/5700	6000	100lm/W	120°	85	75	1500	1
14466	80	240	6ft HO Emergency	3000/4000/5700	8000	100lm/W	120°	85	75	1800	1

Emergency Discharge ≥ 3 Hours, 24 hour charge time required. Suspension kit not included

Tel: 01274 657 088

Email: sales@cromptonlamps.com Web: www.cromptonlamps.com



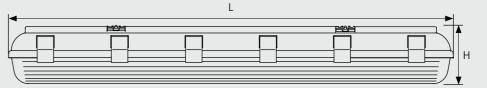


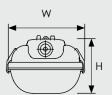


LYKOS

Lykos Integrated LED Batten IP65 Non-Corrosive LED Batten







LYKOS IP65 INTEGRATED LED BATTEN

Robust IP65 Non-Corrosive Tri-colour Select LED Batten

Emergency Battery

Warranty







3-Hour Emergency Models

- 3 hours discharge time
- 24 hours charge time
- Available in 4ft, 5ft and 6ft lengths (High Output also available)



High-Output Models

- Available in 40,W 60W and 80W
- Available in 4ft, 5ft and 6ft lengths
- High efficiency = 100lm/W

6ft only available in High Output Not suitable for dimming.

IK08 Impact Rating

Constructed from tough IK08 moisture and acid resistant polycarbonate.

IP65 Rated

The IP65 rating makes the Lykos perfectly suited for a wide variety of outdoor environments and conditions.

Operating Temp.

The Lykos can operate in a wide temperature range of -20° to 40° without any issue. (Emergency versions $= 0^{\circ} \text{ to } 40^{\circ}$).

Loop-in/Loop-Out

A key feature of the Lykos is the two tool-less loop through terminal blocks that allows for single or for fitting-to-fitting installation.

Tri-Colour Selection

The easy access switch allows the colour temperature to be quickly changed between 3000K, 4000K or 5700K.















Manufacturers Warranty



On-Site Warranty



Fast Loop Through Terminal Blocks

Features two tool-less loop through terminal blocks (emergency model has continuous live feed) for easy install of multiple luminaires.



Anti-Vandal Clips

The Lykos features anti-vandal stainless steel clips, offering extra security and durability.



DALI Driver and PIR plug-in options also available. Please ask the sales team for more information.

Product Code	100001	Volts (V)	Product Description	Colour Temp (K)	Total Lumens	Efficiency (lm/W)	Beam Angle	D	imensic (mm)	ons	Order Qty
					(lm)			W	Н	L	
Standard	- Single C	Carton									
14251	20	240	4ft Standard	3000/4000/5700	2000	100lm/W	120°	80	72	1200	1
14275	30	240	5ft Standard	3000/4000/5700	3000	100lm/W	120°	80	72	1500	1
Emergend	y - Single	e Carton									
14268	20	240	4ft Emergency	3000/4000/5700	2000	100lm/W	120°	80	72	1200	1
14282	30	240	5ft Emergency	3000/4000/5700	3000	100lm/W	120°	80	72	1500	1
High Outp	ut - Singl	e Cartor	1								
14299	40	240	4ft High Output	3000/4000/5700	4000	100lm/W	120°	105	87	1200	1
14312	60	240	5ft High Output	3000/4000/5700	6000	100lm/W	120°	105	87	1500	1
14336	80	240	6ft High Output	3000/4000/5700	8000	100lm/W	120°	105	87	1800	1
Emergeno	y High O	utput - S	ingle Carton								
14305	40	240	4ft Emergency HO	3000/4000/5700	4000	100lm/W	120°	105	87	1200	1
14329	60	240	5ft Emergency HO	3000/4000/5700	6000	100lm/W	120°	105	87	1500	1
14343	80	240	6ft Emergency HO	3000/4000/5700	8000	100lm/W	120°	105	87	1800	1

Emergency Discharge ≥ 3 Hours, 24 hour charge time required. Suspension kit not included

Tel: 01274 657 088

Email: sales@cromptonlamps.com Web: www.cromptonlamps.com





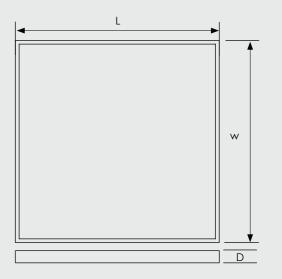


GALANOS ARTESON

Galanos Arteson Backlit LED Panel 600 x 600 & 1200 x 300 Flicker-free LED Panels








GALANOS ARTESON BACKLIT LED BATTEN

High-Efficiency Backlit LED Panel







Backlit LED Technology

The impressive backlit LED technology ensures that the Galanos Arteson range emits even quality light across the entire panel, improving efficiency and standard of light output.

Emergency Kit

The optional emergency kit converts the Arteson panels into emergency versions. (For use with Galanos Arteson range only).

- 3-hour run-time
- Built-in lithium battery



Emergency Battery Warranty



Not suitable for dimming.

UGR<19 Model

TPa Rated - The Galanos Arteson UGR<19 model is rated to TPa standards.



600 x 600 - TPb Rated

The Galanos Arteson 600 x 600 model is rated to TPb standards.

1200 x 300 - TPa Rated

The Galanos Arteson 1200 x 300 model is rated to TPa standards.

High Efficiency

Both 40W models offer high efficiency at 80lm/W, combining efficiency with reliability and quality light output.

UK Emergency Kits

UK sourced Emergency kits are available for the Galanos Arteson range. Please contact us for more information.






Manufacturers Warranty



On-Site Warranty



Surface and Suspension Mountable

The Galanos Arteson range can be surface or suspension mounted. Mounting accessories are available to ensure that the Arteson can be installed in a variety of settings.







Various driver options and controls options available - please contact us for further information

Product Code	Watts (W)	Volts (V)	Product Description	Colour Temp (K)	Total Lumens	Efficiency (lm/W)	Beam Angle	D	imensio (mm)	ns	Order Qty
					(lm)			W	L	D	
Low Glare	UGR19 60	00 x 600 - S	Single Carton								
14121	38	240	TP(a) 600 x 600 UGR<19 Panel	3000	3800	100lm/W	110°	595	595	30	1
14138	38	240	TP(a) 600 x 600 UGR<19 Panel	4000	3800	100lm/W	110°	595	595	30	1
600 x 600 -	Single Co	arton									
14473	40	240	TP(b) 600 x 600 Panel	3000	3200	80lm/W	110°	595	595	30	1
14480	40	240	TP(b) 600 x 600 Panel	4000	3200	80lm/W	110°	595	595	30	1
14497	100 100 100 100 100 100 100 100 100 100					110°	595	595	30	1	
1200 x 300	- Single C	Carton									
14503	40	240	TP(a) 1200 x 300 Panel	4000	3200	80lm/W	110°	295	1195	30	1
Accessorie	es - Single	Carton									
14527		3-Hour Emergency Kit for Galanos Arteson Panel							212	28	1
14510			Wire Suspension Kit for Go			50 to	950mm	drop	1		
14534			600 x 600 Surface Mounting Kit	el		600	600	65	1		
14541			1200 x 300 Surface Mounting Kit	nel		300	1200	65	1		

Tel: 01274 657 088

Email: sales@cromptonlamps.com **Web:** www.cromptonlamps.com







- Dual wattage selection switch
- 1000lm total lumens at 11W, 1500lm total lumens at 15W
- IP65 rated suitable for outdoor use
- Tri-colour select: 3000K warm white, 4000K cool white and 6500K daylight colour options
- Flicker Free Illumination
- Built-in safety isolating control gear with short circuit protection
- Tooless terminal block with loop-in loop-out function
- Long life 35,000 hours maintenance free operation
- Side conduit or rear entry
- White finish with opal diffuser
- Tough polycarbonate construction IK10 impact rating
- Tamper resistant security screw
- Not suitable for dimming

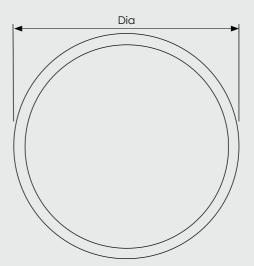
Emergency Models

- Integrated 3-hour emergency function Sensor Models
- Built-in Microwave Sensor: with variable detection, hold-time, daylight threshhold, stand-by timer and dimming level

MELANA

Melana Round LED Bulkhead IP65 with Dual Wattage Selection







MELANA ROUND LED BULKHEAD

IP65 Rated Dual Wattage Tri-Colour Select Bulkhead





Adjustable Wattage

The wattage can be switched between 11W or 15W.

Fast and Easy Installation with Side Conduit Entry

The Melana features a tool-less loop-in/loop-out connector and side conduit entry, making installation fast and easy.



Tri-Colour Selection

The colour temperature can be quickly selected or changed from 3000K, 4000K or 6500K.



Not suitable for dimming.





IP65 Rated

The IP65 rating allows the Melana to be utilised in a variety of outdoor settings.

Robust and Reliable

Featuring an IK10 impact rating and constructed from tough corrosion-resistant plastic the Melana is both robust and reliable.

Microwave Sensor


The microwave sensor models feature dusk-til-dawn functionality, lighting areas in low light conditions when required.

3-Hour Emergency

The 3-hour emergency models feature an integrated emergency module with internal indicator light.

Flicker-Free

A key feature of the Melana is that it emits flicker-free light, helping to create a more comfortable lighting environment.





Manufacturers Warranty



On-Site Warranty



Optional Eyelid or Grill Cover

The optional eyelid and grill cover features a robust, corrosion-resistant construction and IP65 rating.





Emergency Battery

Product Code	Watts (W)			Colour Temp (K)	Total Lumens (lm)	Efficiency (lm/W)	Beam Angle		nsions nm)	Order Qty			
								Dia	Н				
Standard	l - Single Co	arton											
14145	11 or 15	240	White	3000/4000/6500K	11W 1000/15W 1500	80lm/W	120°	300	85	1			
Microwa	ve Sensor*	- Single C	Carton										
14152	11 or 15	240	White	3000/4000/6500K	11W 1000/15W 1500	80lm/W	120°	300	85	1			
3-Hour E	3-Hour Emergency** - Single Carton												
14169	11 or 15	240	White	3000/4000/6500K	11W 1000/15W 1500	80lm/W	120°	300	85	1			
Microwa	ve Sensor*	and 3-Ho	ur Emergen	cy** - Single Carton									
14176	11 or 15	240	White	3000/4000/6500K	11W 1000/15W 1500	80lm/W	120°	300	85	1			
Optional	Eyelid Cov	er - Single	e Carton										
14688			White					300		1			
Optional	Grille Cove	er - Single	Carton										
14695			White					300		1			

Unable to override microwave sensor

 * Microwave sensor with variable range, hold time, daylight threshold, stand-by period and stand-by dimming level.

** Charging time 24hrs - Running time 3hrs at reduced output.

Tel: 01274 657 088

Email: sales@cromptonlamps.com **Web:** www.cromptonlamps.com







- 12W 1000lm total lumens, 8W 1800lm total lumens
- Tri-colour select: 3000K warm white, 4000K cool white and 6500K daylight colour options
- Flicker free Illumination
- Built-in safety isolating control gear with short circuit protection
- Tooless terminal block with loop-in loop-out function
- Long life 35,000 hours maintenance free operation
- White finish with opal diffuser
- Tough polycarbonate construction IK10 impact rating
- IP65 rated suitable for damp and humid conditions
- Reccomended for indoor use
- Not suitable for dimming

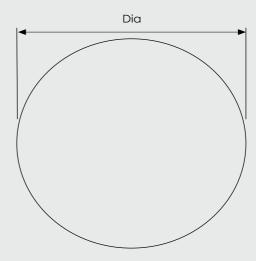
Emergency Models


- Integrated 3-hour emergency function Sensor Models
- Built-in Microwave Sensor: with variable detection, hold-time, daylight threshhold, stand-by timer and dimming level

SAVOCA

Savoca LED Internal Ceiling Light IP65 Tri-Colour Select







SAVOCA LED INTERNAL CEILING LIGHT

IP65 Rated Tri-Colour Select



Loop-In/Loop-Out

The Savoca features an easy access tool-less loop-in/loop-out connector, saving valuable time and making installation fast and easy.



Tri-Colour Select

The colour temperature can be quickly selected or changed from 3000K, 4000K or 6500K.



Not suitable for dimming.





Slim-line Design

The slim-line design ensures the Savoca is at home in any office or work environment.

Flicker-Free

A key feature of the Savoca is that it emits flicker-free light, helping to create a more comfortable lighting environment.

Microwave Sensor


The microwave sensor models feature dusk-til-dawn functionality, lighting areas in low light conditions when required.

3-Hour Emergency

The 3-hour emergency models feature an integrated emergency module with internal indicator light.

Stylish and Reliable

Featuring an IK10 impact rating and constructed from tough corrosionresistant plastic the Savoca is styish & durable.





Manufacturers Warranty



On-Site Warranty



Robust and Reliable

The Savoca features a tough polycarbonate construction with an IK10 impact rating for added durability.







Features a push-fit bracket with a push-button release for easy maintenance.

Product Code	Watts (W)	Volts (V)	Product Finish	Colour Temp (K)	Total Lumens (Im)	Efficiency (lm/W)	Beam Angle		nsions m)	Order Qty
								Dia	Н	
Standard -	Single Ca	rton								
14589	12	240	White	3000/4000/6500K	1000	83lm/W	120°	300	59	1
14626	18	240	White	3000/4000/6500K	1800	100lm/W	120°	300	59	1
Microwave Sensor* - Single Carton										
14596	12	240	White	3000/4000/6500K	1000	83lm/W	120°	300	59	1
14633	18	240	White	3000/4000/6500K	1800	100lm/W	120°	300	59	
3-Hour Em	ergency**	- Single C	Carton							
14602	12	240	White	3000/4000/6500K	1000	83lm/W	120°	300	59	1
14640	18	240	White	3000/4000/6500K	1800	100lm/W	120°	300	59	1
Microwave	e Sensor* o	and 3-Hou	ır Emergency** -	Single Carton						
14619	12	240	White	3000/4000/6500K	1000	83lm/W	120°	300	59	1
14657	18	240	White	3000/4000/6500K	1800	100lm/W	120°	300	59	1

 $^{^*\,\}text{Microwave sensor with variable range, hold time, daylight threshold, stand-by period and stand-by dimming level.}$

Tel: 01274 657 088

Email: sales@cromptonlamps.com **Web:** www.cromptonlamps.com





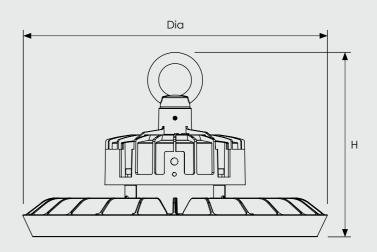
^{**} Charging time 24hrs - Running time 3hrs at reduced output.



KETO

Keto Commercial High Bay High Powered With Surge Protection





KETO LED HIGH BAY

High Powered Surge Protected Commercial High Bay



No Heat Build-up

Driver is located away from the main body and heat sink creating better ventilation and allowing heat to dissipate. The fins allow heat to pass through, helping to keep the Keto cool.



Flicker-Free and Anti-Glare

The Keto emits flicker-free and antiglare light, helping to create a more comfortable lighting environment.



Emergency Models

Emergency models are ideal for situations where emergency lighting is required in spaces such as warehouses or food processing plants.

- 3-hour emergency function
- EN60598-2-22-2015 emergency luminaire compliant
- Remote emergency driver with replaceable LiFePo4 6.4 3.0Ah 1800mAh rechargeable battery
- Test function and LED indicator
- 24 hour charge time
- Lightweight aluminium construction with black finish
- IP65 rated
- Suitable for use with Keto Microwave Motion Sensor



Emergency Battery Warranty

Emergency Pack Dimension: Depth = 61mm Height = 388mm Width = 93mm



Glass Free Build

The Keto features a glassfree construction and a shatterproof diffuser.

IK10 Rated

Protected against 20 joules of impact. Equivalent impact of 5KG mass dropped from 400mm above the impacted surface

High Efficiency

The Keto features ≥96lm/W high efficiency making it extremely energy efficient while still offering high performance.

Operating Temperature

The Keto can operate in temperatures between -40° to 45° without issue. Making it suitable for a variety of settings.

Surge Protection

All Keto's in the range have 4KV surge protection, offering extra safety and reliability.


















Manufacturers Warranty



On-Site Warranty



Microwave Motion Sensor Module

The microwave sensor module attaches safely and securely with the robust metal arm and offers a range of functions via the remote control.

- Detection area 25%, 50%, 75%, 100% (15m maximum mounted height)
- Detection range Max (D x H): 16m x 15m
- Hold time 5s, 30s, 1min, 3min, 5min, 10min, 20min, 30min
- Daylight threshold 2Lux, 10Lux, 30Lux, 50Lux, 80Lux, 120Lux, Disable
- Stand-by period 0s, 10s, 30s, 1min, 5min, 10min, 30min
- Stand-by dimming level 10%, 20%, 30% 50%
- Separate remote control unit required (Product Code: 14732)



Product Code	Watts (W)	Volts (V)	Colour Appearance	Colour Temp (K)	Useful Lumens (Im)	Total Lumens (lm)	Efficiency (lm/W)	Beam Angle	Dime	igh Bay nsions m)	Order Qty
									Dia	Н	
90° - Sing	le Cart	on									
12431	100	240	Cool White	4000	9800	13000	98lm/W	90°	275	166	1
12448	150	240	Cool White	4000	14500	18000	97lm/W	90°	285	166	1
12455	200	240	Cool White	4000	19100	24000	96lm/W	90°	305	183	1
60° - Sing	le Cart	on									
12462	100	240	Cool White	4000	9800	13000	98lm/W	60°	275	166	1
12479	150	240	Cool White	4000	14500	18000	97lm/W	60°	285	166	1
12486	200	240	Cool White	4000	19100	24000	96lm/W	60°	305	183	1
Emergen	cy 90° -	Single	Carton								
15029	100	240	Cool White	4000	9800	13000	98lm/W	90°	275	166	1
15036	150	240	Cool White	4000	14500	18000	97lm/W	90°	285	166	1
15043	200	240	Cool White	4000	19100	24000	96lm/W	90°	305	183	1
Emergen	cy 60° -	Single	Carton								
15050	100	240	Cool White	4000	9800	13000	98lm/W	60°	275	166	1
15067	150	240	Cool White	4000	14500	18000	97lm/W	60°	285	166	1
15074	200	240	Cool White	4000	19100	24000	96lm/W	60°	305	183	1
Microwa	ve Sens	or Mod	ule								
14107				Phoebe LEI	O Keto Micr	owave Sens	sor Module				1
14732				Phoebe LED Ke	to Microwo	ave Sensor R	emote Control				1

Tel: 01274 657 088

Email: sales@cromptonlamps.com **Web:** www.cromptonlamps.com



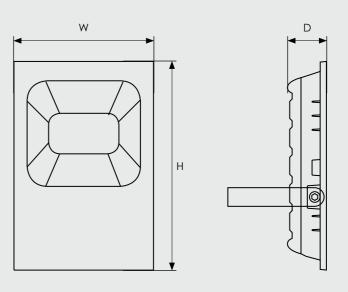




ATLAS COMMERCIAL

Atlas Commercial High Powered Floodlight Available With Photocell Sensor





ATLAS COMMERCIAL LED FLOODLIGHT

Available with or without Photocell Sensor





100W

84lm/W

150W

88lm/W

200W

86lm/W

9900lm total lumens 8400lm useful lumens

15600lm total lumens 13200lm useful lumens

20200lm total lumens 17100lm useful lumens



Adjustable 360° Bracket

The 360 degrees adjustable mounting bracket allows for easier installation in a variety of mounting positions.



Durable Construction

Protected against 0.5 joules of impact dropped from 200mm above surface.

IP65 Rated

The IP65 rating ensures the Atlas Commercial can operate without issue in a variety of wet outdoor conditions.

High Powered

Available in 100W, 150W, and 200W the Atlas Commercial can illuminate large outdoor industrial areas with ease.

Adjustable Bracket

The 360° adjustable mounting bracket allows the installer to position the Atlas to direct light and illuminate a specific area.

Photocell Sensor

The Photocell Sensor models feature dusk-tildawn photocell functionality, lighting areas in low light conditions when required.
















Manufacturers
Warranty

Not suitable for dimming.



IP65 Rating

The Atlas Commercial features an IP65 rating offering complete protection against contact dust and water.

Photocell Models

Photocell models automatically illuminate in low lux level settings thanks to the dusk-til-dawn feature.







Product Code			Colour Appearance	Colour Temp (K)	Useful Lumens	Total Lumens	Efficiency (lm/W)	Beam Angle	Di	mensior (mm)	าร	Weight (kg)	Order Qty
					(lm)	(lm)			W	Н	D		
Standard - Single Carton													
12103	100	240	Cool White	4000	8400	9900	84lm/W	110°	257	340	59	3.4	1
12110	150	240	Cool White	4000	13200	15600	88lm/W	110°	280	374	63	4.1	1
12127	200	240	Cool White	4000	17100	20200	86lm/W	110°	299	414	69	5	1
Photocel	Sensor -	Single C	Carton										
14183	100	240	Cool White	4000	8400	9900	84lm/W	110°	257	340	59	3.4	1
14190	150	240	Cool White	4000	13200	15600	88lm/W	110°	280	374	63	4.1	1
14206	200	240	Cool White	4000	17100	20200	86lm/W	110°	299	414	69	5	1

Terminal block not included. Installation may require advice from a qualified person.

Tel: 01274 657 088

Email: sales@cromptonlamps.com **Web:** www.cromptonlamps.com







- Long life 35,000 hours maintenance free operation, 15,000 switching cycles
- Fully IP65 rated, including the PIR sensor - suitable for use outdoors
- -20°C to 40°C operating temperature
- Die-cast aluminium with black powder coat finish, stylish thin body design
- Angled mounting bracket for ease of installation without the need to disassemble the fitting
- Includes 80cm VDE cable

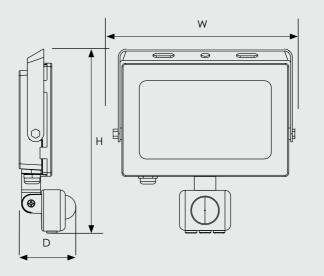
PIR Sensor Models

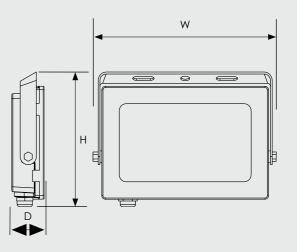
- Controls for sensitivity, time and lux levels
- 120° monitoring angle
- Override option for PIR models*
- Max detection range selectable up to 8m
- Light hold after detection selectable from 10 seconds to 7 minutes

ATLAS MINI

Atlas Mini Slim-line Floodlight Available With PIR Sensor







ATLAS MINI SLIM-LINE LED FLOODLIGHT

Available with or without PIR Sensor



Slim-line Design and Fast Install

The Atlas Mini Slim-line Floodlight features a stylish, slim design with an angled mounting bracket designed for fast installation.



PIR Models

The PIR models feature a 120° monitoring angle with lux level controls, sensitivity controls and time controls. Maximum detection range of up to 8m and light hold detection is selectable from 10 seconds to 7 minutes.

Not suitable for dimming.

Slim-line Design

Die-cast aluminium construction with stylish thin body design.

IP65 Rated

The Atlas Mini features an IP65 rating including the PIR sensor making it the perfect choice for outdoor domestic security illumination.

PIR Models

PIR models include controls for sensitivity, time, lux levels and feature an 8-meter detection range with 120° monitoring angle.

Mounting Bracket

Featuring a quick install angled mounting bracket for ease of installation without the need to disassemble the fitting.

PIR Override Function

The Atlas Mini PIR models all feature PIR override. This allows the PIR models to function as standard floodlights if required.





Manufactu Warranty Manufacturers

CRI RATIN



design and variety available make the Atlas Mini the perfect choice for providing lighting and assisting with security for homes and small business

IP65 Rating

The Atlas Mini Slim-line Floodlight features an IP65 rating offering complete protection against contact dust and water.





Product Code	Watts (W)	Volts (V)	Colour Appearance	Colour Temp (K)	Useful Lumens (lm)	Total Lumens (lm)	Efficiency (lm/W)	Beam Angle	Dii W	Dimension (mm) W H		Order Qty
Standard	- Single (Carton										
12554	10	240	Cool White	4000	660	750	66lm/W	110°	127	102	26	1
12561	20	240	Cool White	4000	1350	1500	68lm/W	110°	159	121	28	1
12578	30	240	Cool White	4000	2090	2200	70lm/W	110°	197	145	29	1
12585	50	240	Cool White	4000	3290	4000	66lm/W	110°	243	178	32	1
PIR - Sing	le Carton											
12592	10	240	Cool White	4000	660	750	66lm/W	110°	127	149	55	1
12608	20	240	Cool White	4000	1350	1500	68lm/W	110°	159	169	55	1
12615	30	240	Cool White	4000	2090	2200	70lm/W	110°	197	191	55	1
12622	50	240	Cool White	4000	3290	4000	66lm/W	110°	243	224	55	1

Includes override function - turn-on/off/on to override PIR.

Tel: 01274 657 088

Email: sales@cromptonlamps.com Web: www.cromptonlamps.com







FLEXI-STRIP

IP65 rated 5 Metre Flexi-Strip Available in RGB, cool white 8 warm white










5M LED FLEXI-STRIP KITS

Available in RGB, Warm White and Cool White





RGB Flexi-Strip



1 x IP65 5M LED Flexi-Strip Light RGB, 1 x IP20 AC power adapter with integrated UK plug, 1 x infrared remote control. 1 x infrared receiver, 2 x 10cm flexible connectors with clamp to both ends and 2 x straight connectors with clamps to both ends.

Warm White Flexi-Strip





1 x IP65 5M LED Flexi-Strip Light WW, 1 x IP20 AC power adapter with integrated UK plug,

2 x 10cm flexible connectors with clamp to both ends and 2 x straight connectors with clamps to both ends.

Cool White Flexi-Strip





1 x IP65 5M LED Flexi-Strip Light CW, 1 x IP20 AC power adapter with integrated UK plug,

2 x 10cm flexible connectors with clamp to both ends and 2 x straight connectors with clamps to both ends.

Remote Control - RGB

The RGB Flexi-Strip Kit includes a remote control receiver for ease of use.

Dimmable - RGB

The RGB Flexi-Strip is dimmable via remote control and includes strobe and flash functions for added lighting effects.

IP65 Rated

The IP65 rating enables all strip kits in the range to be used both indoors or outdoors, adding extra versatility.

3M Backing

Thanks to the quality 3M backing, all strip kits can be attached to almost any surface, both indoors and outdoors.

Adaptable

All Flexi-Strip Lights in the range can be cut at regular intervals making them ideal for custom liahtina applications.











CLASS 2





Manufactu Warranty Manufacturers





Product Code	Product Description	Watts (W)	Volts (V)	Colour Temp (K)	Total Lumens (Im)	Dimensions (mm)			Order Qty
						W	Н	L	
RGB 5 Met	re LED Flexi-Strip Light Kit - Blister Pacl	k							
12516	5M LED RGB Flexi-Strip Kit	32	24	RGB		10	3	5000	1
	Contents: 1 x IP65 5M LED Flexi-Strip Light RGB, 1 x infrared receiver, 2 x 10cm flexible								th ends
12530	RGB Driver Kit	60	24						1
	Larger driver to support combined LED strips up to 10cm in length								
Warm Whi	te 5 Metre LED Flexi-Strip Light Kit - Blis	ster Pack							
12493	5M LED Warm White Flexi-Strip Kit	20	24	2700	1800	8	3	5000	1
	Contents: 1 x IP65 5M LED Flexi-Strip Light WW, 1 x IP20 AC power adapter with integrated UK plug, 2 x 10cm flexible connectors with clamp to both ends and 2 x straight connectors with clamps to both ends								
12523	WW/CW Driver Kit	48	24						1
	Larger driver to support combined LI	ED strips u	p to 10cm	n in length					
Cool White	e 5 Metre LED Flexi-Strip Light Kit - Blist	er Pack							
12509	5M LED Cool White Flexi-Strip Kit	20	24	4000	1900	8	3	5000	1
	Contents: x IP65 5M LED Flexi-Strip Light CW, 1 x IP20 AC power adapter with integrated UK plug, 2 x 10cm flexible connectors with clamp to both ends and 2 x straight connectors with clamps to both ends								
12523	WW/CW Driver Kit	48	24						1
	Larger driver to support combined LED strips up to 10cm in length								
Accessori	es								
12547	Accessory Kit for LED Flexi-Strip (For re-connecting cut-off lengths of 5M Flexi-Strip Light)								1
	Contents: 2 x 15cm flexible connector with clar 2 x 15cm flexible connector with clar								WW)

1.5mts from plug to connector

Tel: 01274 657 088

Email: sales@cromptonlamps.com Web: www.cromptonlamps.com







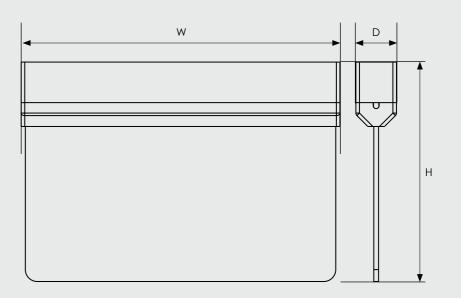
- non-maintained functionality
- 3 years life span with 500 recharge cycles
- Features an integrated emergency driver fitted with a LiFePO4 3.2V 600mAh battery

- Legend sets compliant with ISO3864 Parts 163 with 26m legible

EMERGENCY BLADE

Krios Emergency Blade Maintained or Non-maintained Functionality





KRIOS EMERGENCY LED BLADE

Both Maintained or Non-maintained Functions





Stylish, Robust and Reliable

With its robust build and 3-year life span, the Krios Emergency Blade combines style with safety and durability.

Mounting Options

The Krios Emergency Blade can be surface mounted to ceilings and walls or it can also be mounted perpendicular to a wall. Suspension and recessed mounting kits are available separately. (14565 - suspension kit adjustable to 1.5m)

Sleek & Stylish

The stylish Krios Emergency Blade is ideal for modern workspaces.

Integrated Driver

The Krios Emergency Blade features a quality emergency driver with a LiFePO4 3.2 600mAh battery and 3-hour emergency run-time.

Maintained or Non-maintained

Having both maintained or non-maintained functions allows the Krios Emergency Blade to either be lit continuously or turn-on in the event of power failure.

ISO3864 Parts 1&3 **Compliant Legend Set**

The Krios Emergency Blade's ISO compliant Legend Set ensures that the signage has a clear and universal understanding.

Manual Test Function

The manual test function allows users to test the Krios Emergency Blade as and when required, in-line with testing regulations.







Manufactory Warranty Manufacturers



Down ISO Legend Set

Supplied with ISO3864 Parts 183 compliant Down Arrow Legend Set.



Emergency Battery Warranty

Up and Left/Right ISO Legend Set

ISO3864 Parts 183 Compliant Up and reversible Right/Left Legend Set available separately.







Product Code	Details	Watts (W)	Volts (V)		Dimensions (mm)			
				W	W H D			
Single Carton								
14022	LED Emergency Blade	2	240	267	187	34	1	
14039	Legend Set - Arrow Up			261	133		1	
14046	Legend Set - Arrow Left/Right			261	133		1	
14565	Suspension Kit						1	
14572	Recessed Kit						1	

14565 - suspension kit adjustable to 1.5m

Tel: 01274 657 088

Email: sales@cromptonlamps.com Web: www.cromptonlamps.com



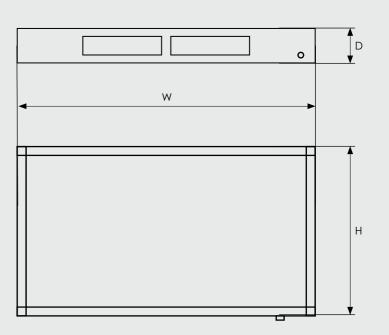




EMERGENCY WALL BOX

Krios Emergency Wall Box Maintained or Non-maintained Functionality





KRIOS EMERGENCY LED WALL BOX

Both Maintained or Non-maintained Functions



Robust and Reliable

The Krios Wall Box features a robust steel construction with tough acrylic front panel making it extremely durable.



Rechargeable Battery

The Krios Emergency Wall Box is fitted with a high quality 3.6V 1.8Ah Ni-cd rechargeable battery.





IP20 Rated

The IP20 rating allows the Krios Emergency Wall Box to be used indoors.

Integrated Driver

The Krios Emergency Wall Box features a quality emergency driver with 1800mAh Ni-cd battery and 3-hour emergency run-time.

Maintained or Non-maintained

Having both maintained or non-maintained functions allows the Krios Emergency Wall Box to either be lit continuously or turn-on in the event of power failure.

EN60598-2-22:2015 Compliant

The Krios Emergency Wall Box complies with EN60589-2-22:2015 for emergency luminaires ensuring the highest safety standards.

26 Metre Visibility

The quality light output emitted ensures a 26-metre visibility range.













ISO Legend Set

Supplied with Down Arrow Legend Set. Up, Right and Left Legend sets available separately.









Product Code	Details	Watts (W)	Volts (V)			Order Qty	
				W	D	Н	
Single Carton							
14060	LED Emergency Wall Box	1.8	240	390	62	190	1
14077	Legend Set - Arrow Up						1
14084	Legend Set - Arrow Left						1
14091	Legend Set - Arrow Right						1

Tel: 01274 657 088

Email: sales@cromptonlamps.com **Web:** www.cromptonlamps.com



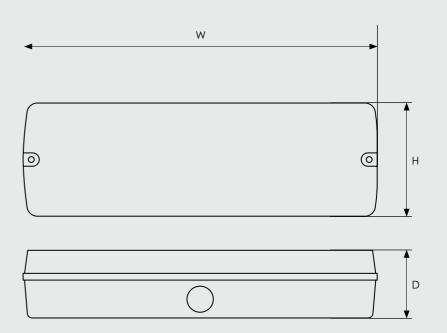




EMERGENCY BULKHEAD

Krios Emergency Bulkhead IP65 Rated with Maintained or Non-maintained Functionality





KRIOS EMERGENCY LED BULKHEAD

IP65 Rated with 26 Metre Visibility











Indoor or Outdoor

The Krios Emergency Bulkhead offers great versatility due to the IP65 rating that allows it to be used both indoors and outdoors.

26 Metre Visibility

The quality light output emitted ensures a 26-metre visibility range.

Integrated Driver

The Krios Emergency Bulkhead features a quality emergency driver with 3.6V 1.0aH Ni-cd battery and 3-hour emergency run-time.

Maintained or Non-maintained

Having both maintained or non-maintained functions allows the Krios Emergency Bulkhead to either be lit continuously or turn-on in the event of power failure.

EN60598-2-22:2015 Compliant

The Krios Emergency Bulkhead complies with EN60589-2-22:2015 for emergency luminaires ensuring the highest safety standards.

IP65 Rating

The IP65 rating ensures that the Krios Emergency Bulkhead can be utilised both indoors or outdoors without issue.









Robust and Reliable

The Krios Emergency Bulkhead is EN60598-2-22:2015 compliant with a 26-metre visibility range and built from tough polycarbonate making it a safe and reliable choice.





Integrated Driver

Features an integrated emergency driver fitted with a rechargeable emergency battery and is backed by a 3-year lifespan.



ISO Legend Set

Supplied with Down, Up, Left and Right Arrow Legend Set.






Product Code	Details	Watts (W)	Volts (V)		Order Qty		
				W	D	Н	
Single Carton							
13971	LED Emergency Bulkhead	4	240	352	67	110	1

Tel: 01274 657 088

Email: sales@cromptonlamps.com Web: www.cromptonlamps.com



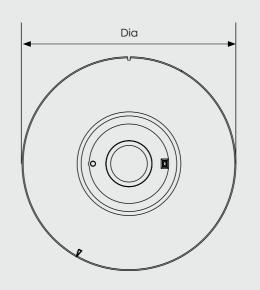


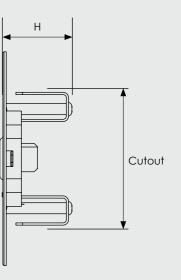


EMERGENCY SPOTLIGHT

Krios Emergency Spotlight For Recessed Installations







KRIOS EMERGENCY LED SPOTLIGHT

Emergency Spotlight for Recessed Installations



Featuring Integrated Driver

Emergency Spotlight for recessed installations featuring an integrated emergency driver, manual test function with LED indicator and rechargeable emergency battery.



Corridor Head (No Driver)

Non-Maintained replacement corridor head with a manual test function and LED indicator to be used with product code 14008. Ideal for narrow areas such as corridors and walkways.

IP20 Rated

The IP20 rating makes the Krios Emergency Spotlight suitable for indoor use.

Emergency Driver

The Krios Emergency Spotlight features a quality emergency driver with a LiFePO4 3.2V 1500mAh rechargeable battery.

Non-maintained

The non-maintained functionality ensures that the Krios Emergency Spotlight turns-on and emits light in the event of a power failure.

EN60598-2-22:2015 Compliant

The Krios Emergency Spotlight complies with EN60589-2-22:2015 for emergency luminaires ensuring the highest possible safety standards.

Manual Test Function

The manual test function allows users to test the Krios Emergency Spotlight as and when required inline with testing regulations.

Corridor Head

Additional corridor head (No driver) also available separately for narrow areas and walkways. (To be used with product code 14008).







Manufactory Warranty Manufacturers



Round Lens

Position	Height	Distance
	2.8 m	11.2 m
	3 m	11.4 m
$ \bigcirc \rightarrow \bigcirc $	4 m	12.1 m
	5 m	12.3 m
	6 m	11.9 m
	7 m	11 m
	2.8 m	4.5 m
	3 m	4.5 m
\bigcirc	4 m	4.5 m
	5 m	4.2 m
,	6 m	3.4 m
	7 m	2.3 m

Dependable and Durable

The Krios Emergency LED Spotlight features a 3-year life span and 50,000 hour long-life maintenance-free operation.

Easy Maintenance

Designed for easy maintenance in recessed installations in open areas.

Corridor Lens

Heigh,				
2.8 m	0.9 m	7.1 m	2.2 m	20.8 m
3 m	0.9 m	7.1 m	2.2 m	21.4 m
4 m	0.9 m	7.2 m	2.4 m	19.8 m
5 m	1 m	5.9 m	3 m	20.6 m


Product Code	Details	Watts (W)	Volts (V)		Dimensions (mm)		
				Dia	Н	Cutout	
Single Carton							
14008	LED Emergency Spotlight	1	240	95	30	70	1
14015	Corridor Head (No Driver)	1	240	95	30	70	1

Tel: 01274 657 088

Email: sales@cromptonlamps.com Web: www.cromptonlamps.com



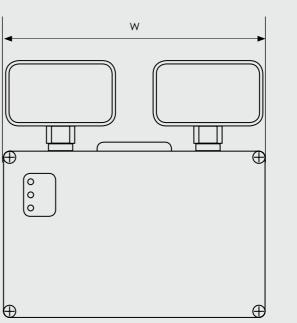


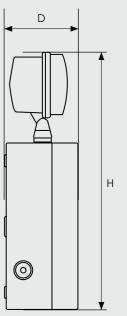


EMERGENCY TWIN SPOT

Krios Emergency Twin Spotlight IP65 Rated with Twin Light Output







KRIOS EMERGENCY LED TWIN SPOTLIGHT

IP65 Rated with Twin Light Outputs





Twin Adjustable Heads

The adjustable twin spotlights heads can be independently adjusted and moved to emit light in different directions.



IP65 Rated

The IP65 rating makes the Krios Twin Spotlight suitable for use both indoors and outdoors offering added versatility.



26 Metre Visibility

The quality light output emitted ensures a 26-metre visibility range.

Integrated Driver

The Krios Emergency Twin Spotlight features a quality emergency driver with 12V 1.5aH Ni-cd battery and 3-hour emergency run-time.

Non-maintained

The non-maintained functionality ensures that the Twin Spotlight turns-on and emits twin light outputs in the event of a power failure.

EN60598-2-22:2015 Compliant

The Krios Emergency Twin Spotlight complies with EN60589-2-22:2015 for emergency luminaires ensuring the highest safety standards.

IP65 Rating

The IP65 rating ensures that the Krios Emergency Twin Spotlight can be utilised both indoors or outdoors without issue.









Safe and Dependable

The Krios Emergency Twin Spotlight is EN60598-2-22:2015 compliant with a 26-meter visibility range making it a safe and reliable choice.





Product Code	Details	Watts (W)	Volts (V)	Total Lumens (lm)		S	Order Qty		
					W D		Н		
Single Carton									
13995	LED Emergency Twin Spotlight	2.3	240	400	300	82	294	1	

Tel: 01274 657 088

Email: sales@cromptonlamps.com **Web:** www.cromptonlamps.com





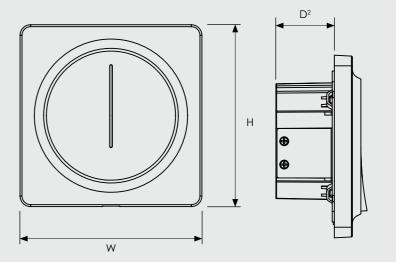


INTELLIGENT DIMMER

Intelligent Dimmer Switch
Touch Sensitive Dimmer with Wi-Fi Control







INTELLIGENT DIMMER SWITCH

Touch Sensitive Dimmer with Wifi Control





App Control



Voice Control



Touch Control

The touch-sensitive dimmer provides traditional switch functionality.

Voice Control

Effortlessly use voice control to instruct lights to turn-on/ off, dim down, increase brightness via a compatible home hub or the Tuya App.

App Control

Users can quickly and easily control lights by the touch of a screen via the world-leading Tuya Smart App.

LED Wattage

The Phoebe LED Intelligent Touch Dimmer Switch can support up-to 220W maximum of dimmable LED lamps.

Traditional Wattage

A key feature of the Intelligent Dimmer is the ability to turn traditional lamps into wi-fi controllable lamps. (Supports 300W maximum)












Touch Control







Product Code	Description		Order Qty			
		W	Н	D1	D2	
Single Carton						
14671	Intelligent Dimmer Switch	89	86	26	8.7	1

Not suitable for use with Smart Wi-Fi controlled lamps. Requires Tuya App and Wifi 2.4 GHz 802.11b/g/n for set-up.

Tel: 01274 657 088

Email: sales@cromptonlamps.com **Web:** www.cromptonlamps.com







TECHNICAL INFORMATION

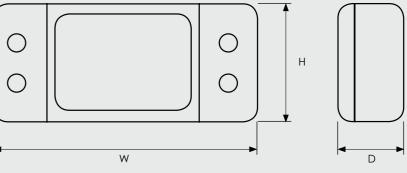
- Connects wirelessly with your home network, no bridge device required
- Home hub compatible
- Smart device compatible, Tuya Smart app required
- Supports 220W max of dimmable LED lamps, or 300W max of traditional lamps
- Not for use with smart/Wi-F controlled lamps
- Controll dimmable lights on 1 circuit by either touch, Tuya smart app or by voice control via a home hub
- Switch requires an AC neutral In feed from the lighting circuit (see wiring diagram)

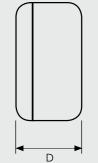
SMART RELAY SWITCH

Smart Relay Switch Wi-Fi Control On/Off Relay Switch









SMART RELAY SWITCH

Wifi Control On/Off Smart Relay Switch





The Phoebe LED Smart Relay Switch converts any existing ighting circui to Wi-Fi controllable.

Maximum Loads

Incandescent Lamps = 600W Fluorescent Lamps = 400W LED Lamps = 400W



On/Off Wi-Fi Control

Convert any existing lighting circuit to Wi-Fi controllable.

Voice Control

Users can turn-on/off lamps with simple voice commands with voice control. Compatible with most smart home hubs.

App Control

Users can quickly and easily turn lights on or off by the touch of a screen via the world-leading Tuya Smart App.

Schedule Lighting

Schedule lights to switch on/off at specific times when you're not home or in the mornings/evenings via the Tuya Smart App.

Complete Control

Wi-Fi Smart Control allows users to control lights remotely whilst on the go from anywhere via their smart device.











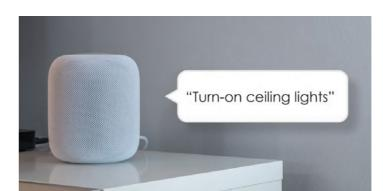


App Control

Users can quickly and easily instruct lights to turn-on/off with a touch of a screen via the world-leading Tuya Smart App.







Voice Control

Effortlessly use voice control to instruct lights to turn-on/off via a compatible home hub or the World-leading Tuya App.





Product Code	Description		Order Qty		
		W	Н	L	
Single Carton					
14664	Smart Relay Switch	39	24	88	1

Not suitable for use with Smart Wi-Fi controlled lamps. Requires Tuya App and Wifi 2.4 GHz 802.11b/g/n for set-up.

Tel: 01274 657 088

Email: sales@cromptonlamps.com **Web:** www.cromptonlamps.com













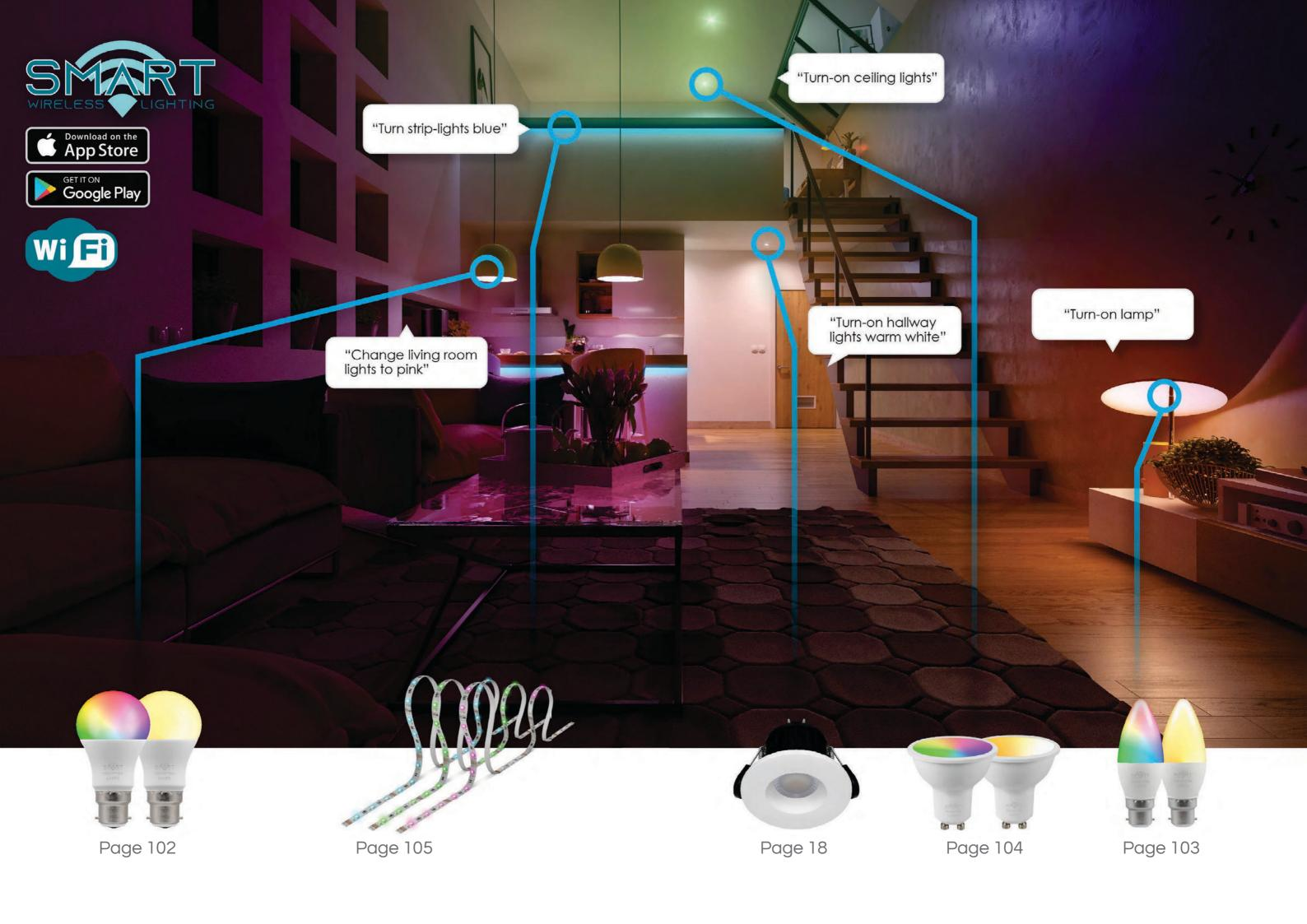












LED SMART CANDLE

LED LAMPS

Smart App and Voice Control LED GLS Lamps



Product Code	Watts (W)	Volts (V)	Cap	Colour Appearance	Colour Temp (K)	Lumens	Incandescent Equivalent	Dimensions (mm)		Energy Rating	Order Qty
						(lm)	(VV)	Dia	Н		
Single Carton											
12301	8.5	240	BC-B22d	Warm White	3000	806	60	60	107		- 1
12318	8.5	240	ES-E27	Warm White	3000	806	60	60	107	F	- 1
12325	8.5	240	BC-B22d	RGB + Warm White	RGB + 3000	806	60	60	107	E	-1
12332	8.5	240	ES-E27	RGB + Warm White	RGB + 3000	806	60	60	107	F	1

- *2 Android or Apple smart device required for setup using the Tuya app.
- *3 Dimmable via App or home hub, not compatible with a physical dimmer switch.

Dimmable via voice control or app. Not compatible with a physical dimmer.





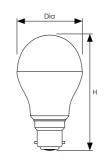


ES-E27 Cap

BC-B22d Cap







Energy saving LED SMART GLS lamp. Lightweight thermal plastic heat dissipating body and opal lens. Connects to your home network and control via your smart device or home hub.

- Connects wirelessly with your home network, no bridge device required
- Home hub compatible*1
- Smart device compatible, Tuya Smart app required*2
- Closely resembles the look and feel of traditional GLS lamp
- Colour changing RGB with 3000K warm white or standard 3000K warm white options
- 806lm total lumens
- Dimmable*3 Via App or home hub
- 15,000 hours average rated life
- 10,000 switching cycles
- BC-B22d or ES-E27 caps
- Opal finish
- Instant full light
- Recommended for indoor use















Manufacturers Warranty







Energy saving LED SMART candle lamp. Lightweight thermal plastic heat dissipating body and opal lens. Connects to your home network and control via your smart device or home hub.

- Connects wirelessly with your home network, no bridge device required
- Home hub compatible* 1
- Smart device compatible, Tuya Smart app required*2
- Closely resembles the look and feel of traditional candle lamp
- Colour changing RGB with 3000K warm white or standard 3000K warm white options
- 470lm total lumens
- Dimmable*3 Via App or home hub
- 15,000 hours average rated life
- 10,000 switching cycles
- BC-B22d or SES-E14 caps
- Opal finish
- Instant full light
- Recommended for indoor use










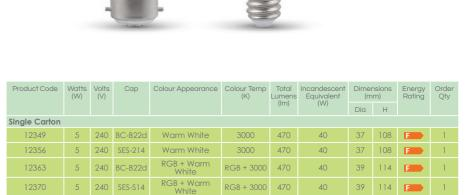






Manufacturers Warranty





- *¹ works with most home hubs, requires Tuya protocol see website for details.
 *² Android or Apple smart device required for setup using the Tuya app.
- *3 Dimmable via App or home hub, not compatible with a physical dimmer switch.

WiFi 2.4 GHz 802.11b/g/n

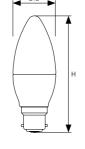
Dimmable via voice control or app. Not compatible with a physical dimmer.

















Email: sales@cromptonlamps.com Web: www.cromptonlamps.com



Tel: 01274 657 088

Email: sales@cromptonlamps.com Web: www.cromptonlamps.com





Single Carton

WiFi 2.4 GHz 802.11b/g/n

App Store

Smart App and Voice Control LED 5m Flexi-Strip Kit

Smart App and Voice Control LED GU10 Lamp

Energy saving LED SMART GU10 lamp. Lightweight thermal plastic heat dissipating body and opal lens. Connects to your home network and control via your smart device or home hub.

Dia H

• Connects wirelessly with your home network, no bridge device required

• Home hub compatible*1

• Smart device compatible, Tuya Smart app required*2

Closely resembles the look and feel of traditional Halogen GU10 lamp

Colour changing RGB and tuneable white 2700K-4000K options

• 320 useful lumens, 360lm total lumens • Dimmable*3 - Via App or home hub

• 15,000 hours average rated life

• 10,000 switching cycles

• Opal finish

• Instant full light

• Recommended for indoor use









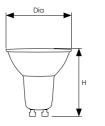






Manufacturers Warranty







0 GU10 Cap

12394-V2 5 240 GU10 RGB+Tuneable RGB+3000 320 360 50 100° 50 58 G

Dimmable via voice control or app. Not compatible with a physical dimmer.

Google Play

¹ works with most home hubs, requires Tuya protocol see website for details.
² Android or Apple smart device required for setup using the Tuya app.
³ Dimmable via App or home hub, not compatible with a physical dimmer switch.

Tel: 01274 657 088 Email: sales@cromptonlamps.com Web: www.cromptonlamps.com

뮴





Energy saving LED SMART 5m Flexi-Strip. Connects to your home network and control via your smart device or home hub.

- Connects wirelessly with your home network, no bridge device required
- Home hub compatible*1
- Smart device compatible, Tuya Smart app required*2
- Colour changing RGB with tuneable white 2700K-6500K
- 1500lm total lumens
- Dimmable*3 Via App or home hub
- Strong 3M backing for easy and sturdy installation
- Cut and re-join at 10cm intervals 2x connecting leads supplied
- 20,000 hours average rated life
- 10,000 switching cycles
- Instant full light
- Recommended for indoor use















Manufacturers Warranty





LED SMART FLEXI-STRIP

Product Code	Watts (W)	Volts (V)	Colour Appearance	Colour Temp. (K)	Total Lumens	Dimensions (mm)			Order Qty	
					(lm)	L	W	Н		
Single Car	rton									
12417	18	240	RGB+ Tuneable White	RGB+ 2700 - 6500	1500	5000	12	3	1	

*¹ works with most home hubs, requires Tuya protocol see website for details.
*² Android or Apple smart device required for setup using the Tuya app.
*² Dimmable via App or home hub, not compatible with a physical dimmer switch.

Dimmable via voice control or app. Not compatible with a physical dimmer.

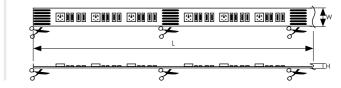












Tel: 01274 657 088

Email: sales@cromptonlamps.com Web: www.cromptonlamps.com





LED LAMPS

LED CLEAR DIMMABLE GLS FILAMENT

Dimmable LED Filament Lamps



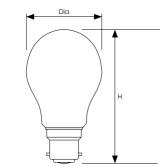
Energy saving LED replacement lamp featuring LED filament technology to closely resemble the look and feel of a traditional incandescent lamp.

- 5,000 switching cycles
- Available in 5W or 7.5W
- 2700K warm white
- Colour rendering index Ra≥80
- BC-B22d or ES-E27 cap
- Clear finish
- Recommended for indoor use only

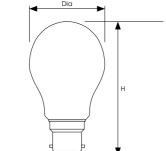
Product Code	Watts (W)	Volts (V)	Cap	Colour Appearance	Colour Temp	Total Lumens	Incandescent Equivalent		nsions m)	Energy Rating	Order Qty
					(K)	(lm)	(VV)	Dia	Н		
Clear Dimmab	le GLS -	Single	e Carton								
4184	5	240	BC-B22d	Warm White	2700	470	40	60	102	F	10
4191	5	240	ES-E27	Warm White	2700	470	40	60	104	F	10
4207	7.5	240	BC-B22d	Warm White	2700	806	60	60	102	F	10
4214	7.5	240	ES-E27	Warm White	2700	806	60	60	104	F	10

^{*} The lamp is compatible with most dimmer switches, please refer to website for up-to-date list of compatible dimmer switches.

Dimmer compatibility: https://www.cromptonlamps.com/files//9639cef9-93cb-4e32-8690-a9f500cff951/led_filament_gls_dimmable.pdf







• 10,000 hour life

- Dimmable compatible with most LED dimmers*















Manufacturers Warranty





LED CLEAR CANDLE/ROUND FILAMENT

Dimmable and Non-Dimmable Filament Lamps

Energy saving LED replacement lamp featuring LED filament technology to closely resemble the look and feel of a traditional incandescent lamp.

- 10,000 hour life
- 5,000 switching cycles
- 2700K warm white
- Colour rendering index Ra≥80
- BC-B22d, ES-E27, SBC-B15d cap and SES-E14 cap
- Clear finish
- Dimmable or non-dimmable options
- Dimmable option compatible with most LED dimmers*
- Recommended for indoor use only







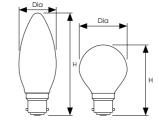








Product Code	Watts (W)	Volts (V)	Сар	Colour Appearance	Colour Temp	Total Lumens	Incandescent Equivalent	Dimer (m		Energy Rating	Order Qty
					(K)	(lm)	(VV)	Dia	Н		
Clear Non-din	nmable	Cano	dle - Single	Carton							
12769	6.5	240	BC-B22d	Warm White	2700	806	60	35	91	E	10
12776	6.5	240	ES-E27	Warm White	2700	806	60	35	93	E	10
12783	6.5	240	SES-E14	Warm White	2700	806	60	35	97	E	10
Clear Dimmab	le Can	dle - S	Single Carto	on							
7130	5	240	BC-B22d	Warm White	2700	470	40	35	91	E	10
7147	5	240	SBC-B15d	Warm White	2700	470	40	35	95	E	10
7154	5	240	ES-E27	Warm White	2700	470	40	35	93	E	10
7161	5	240	SES-E14	Warm White	2700	470	40	35	97	E	10
Clear Non-din	nmable	Roun	d - Single C	Carton							
12790	6.5	240	BC-B22d	Warm White	2700	806	60	45	80		10
12806	6.5	240	ES-E27	Warm White	2700	806	60	45	80		10
12813	6.5	240	SES-E14	Warm White	2700	806	60	45	80		10
Clear Dimmab	le Rou	nd - Si	ngle Carto	n							
7215	5	240	BC-B22d	Warm White	2700	470	40	45	76	F	10
7222	5	240	SBC-B15d	Warm White	2700	470	40	45	78	F	10
7239	5	240	ES-E27	Warm White	2700	470	40	45	78	E	10
7246	5	240	SES-E14	Warm White	2700	470	40	45	80	F	10
				ches, please refer to we amps.com/files//08277							clear.pd













Tel: 01274 657 088

Email: sales@cromptonlamps.com Web: www.cromptonlamps.com

BC-B22d Cap

ES-E27 Cap



Tel: 01274 657 088 Email: sales@cromptonlamps.com Web: www.cromptonlamps.com





Single Carton

LED LAMPS

LED DIMMABLE FILAMENT BENT-TIP CANDLE

Clear Finish Dimmable Filament LED Lamp





12134 5 240 BC-B22d Warm White 2700 470 40 35 114

12141 5 240 SBC-B15d Warm White 2700 470 40 35 121

12158 5 240 ES-E27 Warm White 2700 470 60 35 116

The lamp is compatible with most dimmer switches, please refer to website for up-to-date list of compatible dimmer switches.

Dimmer compatibility: https://www.cromptonlamps.com/files//f60622c9-6e78-42b3-aa1d-aafe00de70f3/led_filament_bent-tip-candle.pdf

BC-B22d Cap

SBC-B15d Cap

Energy saving LED replacement lamp featuring LED filament technology to closely resemble the look and feel of a traditional incandescent lamp.

- 10,000 hour life
- 5,000 switching cycles
- 2 year warranty
- 2700K warm white
- Colour rendering index Ra≥80
- BC-B22d, ES-E27 cap SBC-B15d and SES-E14 cap
- Clear finish
- Dimmable compatible with most LED dimmers*
- Recommended for indoor use only







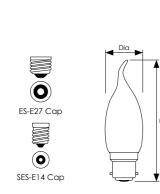




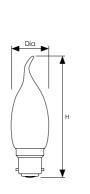




Manufacturers Warranty



Dia H









LED PEARL DIMMABLE GLS FILAMENT

Dimmable Filament Lamps

Energy saving LED replacement lamp featuring LED filament technology to closely resemble the look and feel of a traditional pearl incandescent lamp.

- 10,000 hour life
- 5,000 switching cycles
- 2700K warm white
- Colour rendering index Ra≥80
- BC-B22d or ES-E27
- Pearl finish
- Dimmable or non-dimmable options
- Dimmable option compatible with most LED dimmers*
- Recommended for indoor use only



5938 5 240 BC-B22d Warm White 2700 470 40 60 102 F

5945 5 240 ES-E27 Warm White 2700 470 40 60 104 F 10

5952 7.5 240 BC-B22d Warm White 2700 806 60 60 102 F 10

The lamp is compatible with most dimmer switches, please refer to website for up-to-date list of compatible dimmer switches. Dimmer compatibility: https://www.cromptonlamps.com/files//f60622c9-6e78-42b3-aa1d-aafe00de70f3/led_filament_bent-tip-candle.pdf







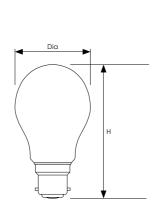






Manufacturers Warranty





Pearl Dimmable GLS - Single Carton





Tel: 01274 657 088

Email: sales@cromptonlamps.com Web: www.cromptonlamps.com



Tel: 01274 657 088

Email: sales@cromptonlamps.com Web: www.cromptonlamps.com





Dia H

LED PEARL CANDLE/ROUND FILAMENT

Dimmable and Non-Dimmable Filament Lamps



Energy saving LED replacement lamp featuring LED filament technology to closely resemble the look and feel of a traditional pearl incandescent lamp.

- 10,000 hour life
- 5,000 switching cycles
- 2700K warm white
- Colour rendering index Ra≥80
- BC-B22d, ES-E27, SBC-B15d cap and SES-E14 cap
- Pearl finish
- Dimmable or non-dimmable options
- Dimmable option compatible with most LED dimmers*
- Recommended for indoor use only

			/
_			















Manufacturers Warranty



7178 5 240 BC-B22d Warm White 2700 470 40 35 91 F 10 7185 5 240 SBC-B15d Warm White 2700 470 40 35 95 1 10

7208 5 240 SES-E14 Warm White 2700 470 40 35 97 D 10

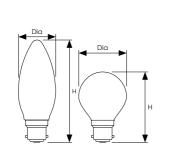
7284 5 240 SES-E14 Warm White 2700 470 40 45 80 F 10 The lamp is compatible with most dimmer switches, please refer to website for up-to-date list of compatible dimmer switches.

Dimmer compatibility: https://www.cromptonlamps.com/files//09f8e8e1-87e7-4b09-bdad-aafe00df39dd/led_filament_candle-round_pearl.

pdf

7192 5 240 ES-E27 Warm White 2700 470 40 35 93

7253 5 240 BC-B22d Warm White 2700 470 40 45 76 7260 5 240 SBC-B15d Warm White 2700 470 40 45 78 10 10 7277 5 240 ES-E27 Warm White 2700 470 40 45 78 🗀 10



Dia H



rompton LAMPS



LED CROWN SILVER GLS FILAMENT

Dimmable Energy Efficient LED Lamp

This lamp is best suited for fittings which are designed to focus light. By reflecting the light backwards, the lamp ensures that all the available light can be focussed.

- 10,000 hour life
- 5,000 switching cycles
- 2700K warm white
- Colour rendering index Ra≥80
- ES-E27 cap

10,000

WARM

WHITE

- Dimmable compatible with most LED dimmers*
- Recommended for indoor use only

≥80

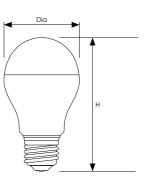
Manufacturers Warranty



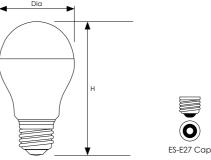


The lamp is compatible with most dimmer switches, please refer to website for up-to-date list of compatible dimmer switches. Dimmer compatibility:





Single Carton



Tel: 01274 657 088

Pearl Dimmable Candle - Single Carton

Pearl Dimmable Round - Single Carton

Email: sales@cromptonlamps.com Web: www.cromptonlamps.com



Email: sales@cromptonlamps.com Web: www.cromptonlamps.com





LED DIMMABLE ANTIQUE FILAMENT

Dimmable LED Filament Lamps With Bronze Coloured Glass



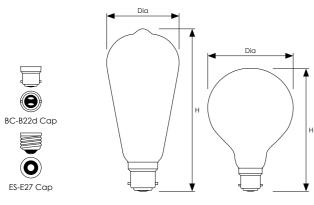
Energy saving LED replacement lamp featuring LED filament technology and antique bronzed coloured glass to closely resemble the look and feel of a traditional Antique filament incandescent lamp.

- 10,000 hour life
- 5,000 switching cycles
- Available in 5W or 7.5W (ST64 & G125)
- 2200K extra warm white
- Colour rendering index Ra≥80
- BC-B22d or ES-E27 cap
- Antique bronze finish
- Dimmable compatible with most LED dimmers*
- Recommended for indoor use only

Product Code	Watts (W)	Volts (V)	Cap	Colour Appearance	Colour Temp	Total Lumens	Incandescent Equivalent		nsions m)	Energy Rating	Order Qty
					(K)	(lm)	(VV)	Dia	Н		
ST64 - Single C	arton										
4221	5	240	BC-B22d	Extra Warm White	2200	410	35	64	138	G	- 1
4238	5	240	ES-E27	Extra Warm White	2200	410	35	64	140	G	- 1
4245	7.5	240	BC-B22d	Extra Warm White	2200	638	50	64	138	F	- 1
4252	7.5	240	ES-E27	Extra Warm White	2200	638	50	64	140	F .	1
G80 - Single C	arton										
4269	5	240	BC-B22d	Extra Warm White	2200	410	35	80	120	G	- 1
4276	5	240	ES-E27	Extra Warm White	2200	410	35	80	122	G	- 1
G95 - Single C	arton										
4283	5	240	BC-B22d	Extra Warm White	2200	410	35	95	138	G	- 1
4290	5	240	ES-E27	Extra Warm White	2200	410	35	95	138	G	- 1
G125 - Single (Carton										
4306	7.5	240	BC-B22d	Extra Warm White	2200	638	50	125	175	F	- 1
4313	7.5	240	ES-E27	Extra Warm White	2200	638	50	125	175	E	- 1

*The lamp is compatible with most dimmer switches, please refer to website for up-to-date list of compatible dimmer switches.

Dimmer compatibility: https://www.cromptonlamps.com/files//754616ef-b39c-4e5b-940d-a9f500d0d8da/led_filament_st64_antique_bronze.pdf















Manufacturers Warranty



Tel: 01274 657 088

Email: sales@cromptonlamps.com Web: www.cromptonlamps.com





LED DIMMABLE SPIRAL ANTIQUE FILAMENT

Dimmable LED Filament Lamps with Bronze Coloured Glass

Energy saving LED replacement lamp featuring LED filament technology. LED spiral filaments FPC (flexible printedcircuit) series filament arrangement, allowing true omni-directional light output. Full antique bronzed coloured glass to closely resemble the look and feel of a traditional Antique spiral filament incandescent lamp.

- 15,000 hour life
- 7,500 switching cycles
- 2200K extra warm white
- Colour rendering index Ra≥80
- BC-B22d, ES-E27 or SES-E14 cap
- Antique bronze finish
- Dimmable Compatible with most LED dimmers
- Recommended for indoor use only















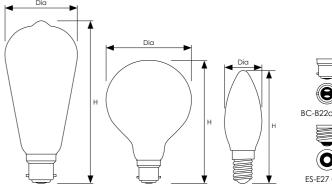


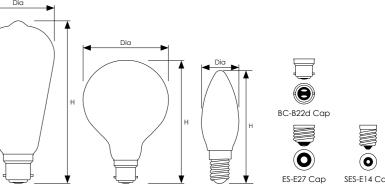
Manufacturers Warranty



Product Code	Watts (W)	Volts (V)	Сар	Colour Appearance	Colour Temp	Total Lumens	Incandescent Equivalent	Dimer (m		Energy Rating	Order Qty
					(K)	(lm)	(VV)	Dia	Н		
T64 - Single C	arton										
6607	6	240	ES-E27	Extra Warm White	2200	250	25	64	140	G	- 1
G80 - Single C	arton										
6614	6	240	BC-B22d	Extra Warm White	2200	250	25	80	120	G	- 1
6621	6	240	ES-E27	Extra Warm White	2200	250	25	80	122	G	- 1
Candle - Singl	e Carto	n									
10642	2.5W	240	SES-E14	Extra Warm White	2200	200	20	35	97	G	- 1

atibility: https://www.cromptonlamps.com/files//83d47bc1-8c47-4622-9590-a9f500d13aaa/led_filament_st64_spiral_





Tel: 01274 657 088

Email: sales@cromptonlamps.com Web: www.cromptonlamps.com





LED THERMAL PLASTIC GLS

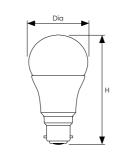
Non-dimmable Energy Efficient LED Lamps



Product Code	Watts (W)	Volts (V)	Сар	Colour Appearance	Colour Temp	Total Lumens	Incandescent Equivalent		nsions m)	Energy Rating	Order Qty
					(K)	(lm)	(VV)	Dia	Н		
40W Equivalen	t - Sing	le Car	ton								
11694	5.5	240	BC-B22d	Warm White	2700	470	40	60	112		10
11700	5.5	240	ES-E27	Warm White	2700	470	40	60	112	E	10
60W Equivalen	t - Sing	le Car	ton								
11717	8.5	240	BC-B22d	Warm White	2700	806	60	60	112	F	10
11724	8.5	240	ES-E27	Warm White	2700	806	60	60	112	E	10
11731	8.5	240	BC-B22d	Cool White	4000	806	60	60	112	E	10
11748	8.5	240	ES-E27	Cool White	4000	806	60	60	112	E	10
75W Equivalen	t - Sing	le Car	ton								
11755	11	240	BC-B22d	Warm White	2700	1055	75	60	120	F	10
11762	11	240	ES-E27	Warm White	2700	1055	75	60	120	F	10
11779	-11	240	BC-B22d	Cool White	4000	1055	75	60	120	E	10
11786	11	240	ES-E27	Cool White	4000	1055	75	60	120	E	10
11793	11	240	BC-B22d	Daylight	6500	1055	75	60	120	E	10
11809	11	240	ES-E27	Daylight	6500	1055	75	60	120	F	10
100W Equivale	nt - Sing	gle Co	ırton								
11878	15	240	BC-B22d	Warm White	2700	1521	100	65	120	E	10
11885	15	240	ES-E27	Warm White	2700	1521	100	65	120	F	10



ES-E27 Cap



LED GLS replacement lamp. Lightweight thermal plastic heat dissipating body and opal lens. True retrofit replacements for incandescent lamps.

- 15,000 hour life
- 30,000 switching cycles
- Exact equivalent brightness for regular 40W, 60W, 75W or 100W incandescent GLS lamps
- 2700K warm white, 4000K cool white or 6500K daylight colour options
- Colour rendering index Ra≥80
- BC-B22d or ES-E27 cap
- Opal finish
- Not suitable for dimming
- Recommended for indoor use only



2700K

4000K











Manufacturers Warranty



LED THERMAL PLASTIC DIMMABLE GLS

Dimmable Energy Efficient LED Lamps

LED GLS dimmable replacement lamp. Lightweight thermal plastic heat dissipating body and opal lens. Fully dimmable. True retrofit replacements for 75W & 100W incandescent lamp.

- 15,000 hour life
- 30,000 switching cycles
- Exact equivalent for 75W/100W incandescent GLS lamp
- 2700K warm white or 4000K cool white or 6500K daylight colour options
- Colour rendering index Ra≥80
- BC-B22d or ES-E27 cap
- Opal finish
- Dimmable compatible with most LED dimmers*
- Recommended for indoor use only









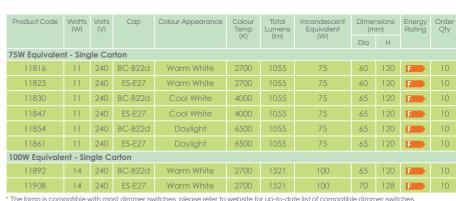






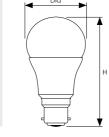
Manufacturers Warranty





*The lamp is compatible with most dimmer switches, please refer to website for up-to-date list of compatible dimmer switches.

Dimmer compatibility: https://www.cromptonlamps.com/files//669820d8-148d-4d52-84fa-aaf0010236a6/led_thermal_plastic_gls_dimmable.pdf











Email: sales@cromptonlamps.com Web: www.cromptonlamps.com





Tel: 01274 657 088

Email: sales@cromptonlamps.com Web: www.cromptonlamps.com





LED THERMAL PLASTIC CANDLE

Non-dimmable Energy Efficient LED Lamps



LED candle replacement lamp. Lightweight thermal plastic heat dissipating body and opal lens. True retrofit replacement for incandescent lamps.

- 15,000 hour life
- 15,000 switching cycles
- Exact equivalent brightness for regular 40W incandescent candle lamps
- 2700K warm white, 4000K cool white or 6500K daylight colour options
- Colour rendering index Ra≥80
- BC-B22d, SBC-B15d, ES-E27 or SES-E14 caps
- Opal finish
- Not suitable for dimming
- Recommended for indoor use only

Product Code	Watts (W)	Volts (V)	Cap	Colour Appearance	Colour Temp	Total Lumens	Incandescent Equivalent		nsions m)	Energy Rating	Order Qty
					(K)	(lm)	(VV)	Dia	Н		
Single Carton											
11298	5.5	240	BC-B22d	Warm White	2700	470	40	37	95	E	10
11304	5.5	240	SBC-B15d	Warm White	2700	470	40	37	98	F	10
11311	5.5	240	ES-E27	Warm White	2700	470	40	37	96	F	10
11328	5.5	240	SES-E14	Warm White	2700	470	40	37	100	E	10
11335	5.5	240	BC-B22d	Cool White	4000	470	40	37	95	E	10
11342	5.5	240	ES-E27	Cool White	4000	470	40	37	96	F	10
11359	5.5	240	SES-E14	Cool White	4000	470	40	37	100	F	10
11366	5.5	240	BC-B22d	Daylight	6500	470	40	37	95	F	10
11373	5.5	240	ES-E27	Daylight	6500	470	40	37	96	E	10
11380	5.5	240	SES-E14	Daylight	6500	470	40	37	100	E	10

BC-B22d Cap

SBC-B15d Cap

0

ES-E27 Cap

(0)

SES-E14 Cap



4000K












Manufacturers Warranty



Tel: 01274 657 088

Email: sales@cromptonlamps.com Web: www.cromptonlamps.com





LED THERMAL PLASTIC DIMMABLE CANDLE

Dimmable Energy Efficient LED Lamps

LED candle dimmable replacement lamp. Lightweight thermal plastic heat dissipating body and opal lens. True retrofit replacement for incandescent lamps.

- 15,000 hour life
- 15,000 switching cycles
- Exact equivalent brightness for regular 40W incandescent candle lamps
- 2700K warm white, 4000K cool white or 6500K daylight colour options
- Colour rendering index Ra≥80
- BC-B22d , SBC-B15d, ES-E27 or SES-E14 caps
- Opal finish
- Dimmable compatible with most LED dimmers*
- Recommended for indoor use only







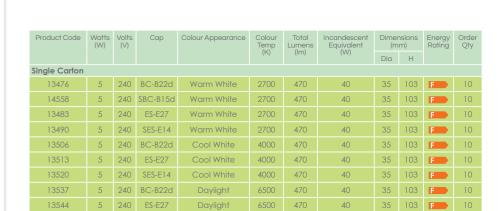






Manufacturers Warranty



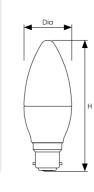


CROMPTON LAMPS

* The lamp is compatible with most dimmer switches, please refer to website for up-to-date list of compatible dimmer switches.

Dimmer compatibility: https://www.cromptonlamps.com/files//2f3956c7-594f-456b-b722-ace500f00ba5/led_thermal_plastic_candle_dimmable%202021.pdf

6500 470





SBC-B15d Cap



SES-E14 Cap

Tel: 01274 657 088

Email: sales@cromptonlamps.com Web: www.cromptonlamps.com



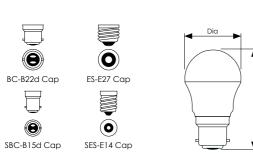


LED THERMAL PLASTIC ROUND

Non-dimmable Energy Efficient LED Lamps



Product Code	Watts (W)	Volts (V)	Cap	Colour Appearance	Colour Temp	Total Lumens	Incandescent Equivalent		nsions im)	Energy Rating	Order Qty
					(K)	(lm)	(VV)	Dia	Н		
Single Carton											
11496	5.5	240	BC-B22d	Warm White	2700	470	40	45	82	E	10
11502	5.5	240	SBC-B15d	Warm White	2700	470	40	45	82	E	10
11519	5.5	240	ES-E27	Warm White	2700	470	40	45	83	F	10
11526	5.5	240	SES-E14	Warm White	2700	470	40	45	83	F	10
11533	5.5	240	BC-B22d	Cool White	4000	470	40	45	82	F	10
11540	5.5	240	ES-E27	Cool White	4000	470	40	45	83	E	10
11557	5.5	240	SES-E14	Cool White	4000	470	40	45	83	F	10
11564	5.5	240	BC-B22d	Daylight	6500	470	40	45	82	F	10
11571	5.5	240	ES-E27	Daylight	6500	470	40	45	83	F	10
11588	5.5	240	SES-E14	Daylight	6500	470	40	45	83	E	10



LED round replacement lamp. Lightweight thermal plastic heat dissipating body and opal lens. True retrofit replacement for incandescent lamps.

- 15,000 hour life
- 15,000 switching cycles
- Exact equivalent brightness for regular 40W incandescent candle lamps
- 2700K warm white, 4000K cool white or 6500K daylight colour options
- Colour rendering index Ra≥80
- BC-B22d, SBC-B15d, ES-E27 or SES-E14 caps
- Opal finish
- Not suitable for dimming
- Recommended for indoor use only



2700K

4000K











Manufacturers Warranty



rompton



LED THERMAL PLASTIC DIMMABLE ROUND

Dimmable Energy Efficient LED Lamps

LED round dimmable replacement lamp. Lightweight thermal plastic heat dissipating body and opal lens. True retrofit replacement for incandescent lamps.

- 15,000 hour life
- 15,000 switching cycles
- Exact equivalent brightness for regular 40W incandescent candle lamps
- 2700K warm white, 4000K cool white or 6500K daylight colour options
- Colour rendering index Ra≥80
- BC-B22d, ES-E27 or SES-E14 caps
- Opal finish
- Dimmable compatible with most LED dimmers*
- Recommended for indoor use only










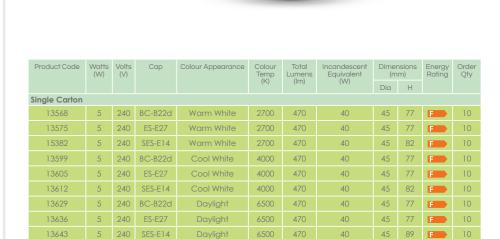






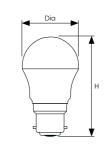
Manufacturers Warranty





* The lamp is compatible with most dimmer switches, please refer to website for up-to-date list of compatible dimmer switches.

Dimmer compatiblity: https://www.cromptonlamps.com/files//a59970d5-ab3b-4168-a8c1-ace500f001f6/led_thermal_plastic_round_dimmable%202021.pdf











Crompton LAMPS



Tel: 01274 657 088

Email: sales@cromptonlamps.com Web: www.cromptonlamps.com





Email: sales@cromptonlamps.com

Tel: 01274 657 088

Web: www.cromptonlamps.com

R39 Single Carton

R50 Single Carton

R63 Single Carton

R80 Single Carton

LED THERMAL PLASTIC 110V GLS

Special Purpose LED Lamps

LED LAMPS



Energy Efficient Reflector LED Lamps

LED THERMAL PLASTIC REFLECTOR

LED reflector replacement lamps shaped and sized similar to R39, R50, R63 or R80 reflector lamps. Lightweight thermal plastic heat dissipating body and opal lens. True retrofit replacement for incandescent lamps.

- Equivalent brightness for regular incandescent reflector lamps
- 20.000 hour life
- 10,000 switching cycles
- 2700K warm white
- Colour rendering index Ra≥80
- SES-E14 or ES-E27 cap
- Opal finish
- Not suitable for dimming
- Recommended for indoor use only







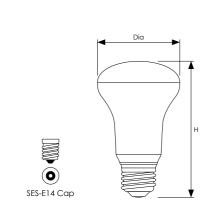








Manufacturers Warranty



Dia H



LED 110V special purpose GLS replacement lamp for use in industrial applications. Lightweight thermal plastic heat dissipating body and opal lens. True retrofit replacement for incandescent lamps.

- 20,000 hour life
- 10,000 switching cycles
- Exact equivalent brightness for regular 60W incandescent GLS lamps
- 2700K warm white or 4000K cool white
- Colour rendering index Ra≥80
- BC-B22d or ES-E27 cap
- Opal finish with site safe yellow body
- Not suitable for dimming
- Recommended for indoor use only









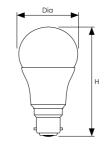






Manufacturers Warranty









11915 9 110 BC-B22d Warm White 2700 806 60 60 112

11922 9 110 ES-E27 Warm White 2700 806 60 60 112

9 110 BC-B22d Cool White 4000 806

Tel: 01274 657 088

Email: sales@cromptonlamps.com **Web:** www.cromptonlamps.com

0

FS-F27 Cap





Tel: 01274 657 088

Email: sales@cromptonlamps.com **Web:** www.cromptonlamps.com





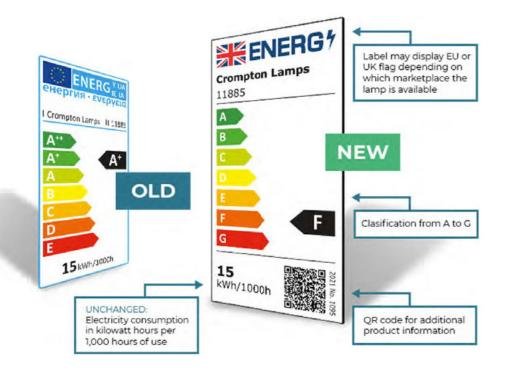
New Energy Label Information

Since 1st September 2021, the energy labels that tell us how energy-efficient a light bulb is have started to transition into a new system, which will be fully in place by 1st March 2023.

The alterations were triggered by the new EU 2019/2020 Single Lighting Regulation (SLR) and the new EU 2019/2015 Energy Label Regulation (ELR) - with the purpose of the changes designed to protect the environment further, boost consumer protection and improve the sustainability of products.

The new regulations have been incorporated into UK law under The Ecodesign for Energy-Related Products and Energy Information (Lighting Products) Regulations 2021 2021 No. 1095.

Based on the energy efficiency achieved, each light source will be given a new classification and a new label between A and G. In addition to this, some products will not be permitted to be placed on the market in the EU. Please note that existing stock with the old label may still be sold until 1 March 2023.



New LED light bulbs are becoming more and more energy-efficient, and almost all new products are labelled in the top categories (A++, A+, A). Rather than adding more plusses to the A class, the new energy labels are being "rescaled", to a simple A to G scale.

It is worth noting, that although the energy efficiency rating may have changed (for example A+ to F), the energy efficiency of the product has not changed, only the letter to which it is designated.

This new, simpler system will not only make it easier to know which light bulbs are the most energy-efficient, but it will also allow more room for innovation. That's because the current most efficient light bulbs will now be rated as an F or a G in the new rankings, meaning manufacturers have more opportunity to build even more efficient light bulbs in the future.

Tel: 01274 657 088

Email: sales@cromptonlamps.com Web: www.cromptonlamps.com





LED THERMAL PLASTIC SMD GU10

Energy Saving LED GU10 Lamp

Energy efficient LED GU10 lamp with thermal plastic heat dissipating body. Suitable for fire rated downlights.

- 15.000 hour life
- 30,000 switching cycles
- 3000K warm white or 4000K cool white colour options
- Colour rendering index Ra≥80
- GU10 cap
- Suitable for fire rated downlights
- Not suitable for dimming
- Recommended for indoor use only



80 (W) (V) Appearance temp Lumens Lumens Equiv. Angle (mm) Point H	g Qty
Single Carlon	
11229 5 240 GU10 Warm White 3000 330 380 50 38° 50 53	10
11236 5 240 GU10 Cool White 4000 340 390 50 38° 50 53 G	10

















Tel: 01274 657 088

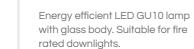
Email: sales@cromptonlamps.com Web: www.cromptonlamps.com





LED GLASS SMD GU10 LAMP

Available in Dimmable and Non-dimmable



- 15,000 hour life
- 10,000 switching cycles
- 2700K warm white or 4000K cool white colour options
- Colour rendering index Ra≥80
- GU10 cap
- Suitable for fire rated downlights
- Dimmable or non-dimmable options
- Dimmable option compatible with most LED dimmers*
- Recommended for indoor use only

Product Code	Watts (W)	Volts (V)	Сар	Colour Appearance	Colour Temp	Useful Lumens	Total Lumens	Halogen Equiv.	Beam Angle	Dimer (m		Energy Rating	Order Qty
					(K)	(lm)	(lm)	(W)		Dia	Н		
Dimmable - Sir	ngle Co	ırton											
6102	5	240	GU10	Warm White	2700	360	390	50	35°	50	56	G	10
6119	5	240	GU10	Cool White	4000	390	420	50	35°	50	56	F	10
Non-dimmable	- Sing	le Car	ton										
4870	4.5	240	GU10	Warm White	2700	340	380	50	35°	50	53	E	10
4887	4.5	240	GU10	Cool White	4000	360	400	50	35°	50	53	F	10

* The lamp is compatible with most dimmer switches, please refer to website for up-to-date list of compatible dimmer switches. Dimmer compatibility: https://www.cromptonlamps.com/files//1b2bca10-211f-429f-b139-a8a500d1913e/led_gu10_glass_smd-specifica-









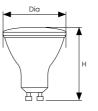




Manufacturers Warranty











LED 5W COB GU10 LAMP

Available in Dimmable and Non-dimmable

LED retrofit lamp shaped and sized similar to a GU10 halogen lamp featuring the latest LED COB technology. Extremely low power consumption at 90lm/W.

- 30,000 hour life
- 15,000 switching cycles
- 3000K warm white, 4000K cool white or 6000K daylight colour options
- Colour rendering index Ra≥80
- GU10 cap
- Suitable for fire rated downlights
- Dimmable or non-dimmable options
- Dimmable option compatible with most LED dimmers*
- Recommended for indoor use only















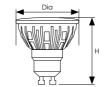
Manufacturers Warranty





Product Code	Watts (W)	Volts (V)	Сар	Colour Appearance	Colour Temp (K)	Useful Lumens (lm)	Total Lumens (lm)	Hal Equiv. (W)	Beam Angle		nsions im)	Energy Rating	Order Qty
					(N)	(1111)	(1111)	(VV)		Dia	Н		
Dimmable - Single Co	arton												
LGU105WWCOB-DIM	5	240	GU10	Warm White	3000	450	520	50+	45°	50	55.5	F	10
LGU105CWCOB-DIM	5	240	GU10	Cool White	4000	450	520	50+	45°	50	55.5	F	10
LGU105DLWCOB-DIM	5	240	GU10	Daylight	6000	450	520	50+	45°	50	55.5	F	10
Non-dimmable - Sing	le Cart	on											
LGU105WWCOB	5	240	GU10	Warm White	3000	450	520	50+	45°	50	55.5	F	10
LGU105CWCOB	5	240	GU10	Cool White	4000	450	520	50+	45°	50	55.5	F	10
LGU105DLWCOB	5	240	GU10	Daylight	6000	450	520	50+	45°	50	55.5	E	10

* The lamp is compatible with most dimmer switches, please refer to website for up-to-date list of compatible dimmer switches. Dimmer compatibility: https://www.cromptonlamps.com/files//db795049-f975-417f-be97-aa3a00a2f33e/led_gu10_5w_cob.pdf







Email: sales@cromptonlamps.com Web: www.cromptonlamps.com



Tel: 01274 657 088

Email: sales@cromptonlamps.com Web: www.cromptonlamps.com





LED GLASS SMD DIMMABLE GU10 LAMP

5.5W Sunset Dim LED GU10







Product Code	Watts (W)	Volts (V)	Сар	Colour Appearance	Colour Temp	Useful Lumens	Total Lumens	Halogen Equiv.	Beam Angle	Dimer (m	nsions m)	Energy Rating	Order Qty
					(K)	(lm)	(lm)	(VV)		Dia	Н		
Single Carto	n												
9738	5.5	240	GU10	Warm White/ Extra Warm White	3000/ 2200	360	390	50	50°	50	54	G	1

* The lamp is compatible with most dimmer switches, please refer to website for up-to-date list of compatible dimmer switches. Dimmer compatibility: https://www.cromptonlamps.com/files//6186406b-7496-4284-a6d2-a9f500fcd964/led_gu10_glass_smd_sunset dim.pdf

LED retrofit GU10 sunset dimmable lamp, emits a warmer light when dimmed from 3000K to 2200K, simulating the characteristics of a traditional halogen lamp.

- 25,000 hour life
- 50,000 switching cycles
- Features Sunset Dim technology; as the lamp is dimmed the colour temperature becomes warmer to recreate the cosy feeling of a traditional halogen lamp
- 3000K warm white at full power; 2200K extra warm white when dimmed to
- Dimmable compatible with most LED dimmers
- Suitable for fire rated downlights
- Ideal for bars, hotels and restaurants to create ambience and mood lighting
- Recommended for indoor use only
- Instant full light











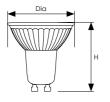




Manufacturers Warranty













LED Retrofit GU10 Lamp

LED retrofit lamp featuring a long barrelled body which is designed to fit extra-deep L1/GU10 fittings. Features the latest low energy LED SMD technology.

- 25,000 hour life
- 12,500 switching cycles
- 2700K warm white or 4000K cool white colour options
- Colour rendering index Ra≥80
- GU10 cap with hole compatible wit all long barrel GU10 fittings including L1 low energy and TP24 fittings
- Dimmable option compatible with most LED dimmers*
- Suitable for fire rated downlights
- Recommended for indoor use only







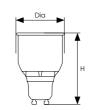






Manufacturers Warranty







Product Code	Watts (W)	Volts (V)	Cap	Colour Appearance	Colour Temp	Useful Lumens	Total Lumens	Halogen Equiv.	Beam Angle	Dimer (m	nsions m)	Energy Rating	Order Qty
					(K)	(lm)	(lm)	(VV)		Dia	Н		
Non-dimmab	ole - Sin	gle Co	arton										
13452	4.9	240	L1/ GU10	Warm White	2700	255	330	50	100°	50	74	G	1
13469	4.9	240	L1/ GU10	Cool White	4000	280	350	50	100°	50	74	G	1
Dimmable - S	Single C	arton											
14893	4.9	240	L1/ GU10	Warm White	2700	285	340	50	100°	50	74	G	1
14909	4.9	240	L1/ GU10	Cool White	4000	305	370	50	100°	50	74	G	1

* Dimmable models compatible with most dimmer switches, please refer to website for up-to-date list of compatible dimmer switches.





Email: sales@cromptonlamps.com Web: www.cromptonlamps.com





126

Email: sales@cromptonlamps.com

Web: www.cromptonlamps.com

Tel: 01274 657 088

LED GLASS SMD 12V MR16 LAMP

5W Retrofit MR16 LED Lamp

High Powered Retrofit MR11 LED Lamp

LED SMD 12V MR11 LAMP

LED retrofit MR16 lamp* featuring a full glass body to mimic the exact shape and size of a halogen MR16 lamp but featuring the latest low energy LED SMD technology. • 20,000 hour life

- 10,000 switching cycles
- 2700K warm white or 4000K cool white colour options
- Colour rendering index Ra≥80
- GU5.3 cap
- Suitable for fire rated downlights
- Not suitable for dimming
- Recommended for indoor use only

High powered LED retrofit MR11 lamp* with extremely low power consumption and a lamp life of 25,000 hours.

- 25,000 hour life
- 12,500 switching cycles
- 2700K warm white or 4000K cool white colour options
- Colour rendering index Ra≥80
- GU4 cap
- Not suitable for dimming
- Recommended for indoor use only



14831 4 12 GU4 Warm White 2700 240 270 35 36° 35 40 G

* Crompton 12V LED Glass MR11 lamps will operate with most AC or DC 12V drivers. Crompton Lamps can supply a suitable LED driver (Part number: LEDDRIVER20W) which is guaranteed to drive 5x 4W LED MR11. Contact Crompton Lamps for more information or for prices of our LED Driver.

Product Code	Watts (W)	Volts (V)	Cap	Colour Appearance	Colour Temp	Useful Lumens	Total Lumens	Halogen Equiv.	Beam Angle	Dimer (m		Energy Rating	Order Qty
					(K)	(lm)	(lm)	(VV)		Dia	Н		
Single Carton													
14855	5	12	GU5.3	Warm White	2700	350	380	40	36°	50	45	E	10
1.4862	5	12	GU5 3	Cool White	4000	395	320	40	340	50	45	F.	10

* Crompton 12V LED Glass MR16 lamps will operate with most AC or DC 12V drivers. Crompton Lamps can supply a suitable LED driver (Part number: LEDDRIVER20W) which is guaranteed to drive 4x 5W LED Glass MR16. Contact Crompton Lamps for more information or for prices of our LED Driver.
































≥80





25,000

2700K

4000K

Manufacturers Warranty









Email: sales@cromptonlamps.com Web: www.cromptonlamps.com





Tel: 01274 657 088

Email: sales@cromptonlamps.com Web: www.cromptonlamps.com





Dia H

LED LAMPS

LED T8 FULL GLASS TUBE

With LED Starter for Direct Retrofit Into Existing Single Battens




Product Code	Watts (W)	Volts (V)	Cap	Colour Appearance	Colour Temp	Total Lumens	Beam Angle	Dir	mensio (mm)	ns	Energy Rating	Order Qty
					(K)	(lm)		Dia	L1	L2		
Single Carton												
LFT29WW	9	165-240	G13	Warm White	3000	800	320°	26	602	588	F	1
LFT29CW	9	165-240	G13	Cool White	4000	810	320°	26	602	588	E	1
LFT29DL	9	165-240	G13	Daylight	6500	900	320°	26	602	588	E	1
LFT314WW	14	165-240	G13	Warm White	3000	1100	320°	26	906	894	E	1
LFT314CW	14	165-240	G13	Cool White	4000	1200	320°	26	906	894		1
LFT314DL	14	165-240	G13	Daylight	6500	1300	320°	26	906	894		1
LFT422WW	22	165-240	G13	Warm White	3000	1950	320°	26	1212	1198	E	- 1
LFT422CW	22	165-240	G13	Cool White	4000	2050	320°	26	1212	1198		1
LFT422DL	22	165-240	G13	Daylight	6500	2150	320°	26	1212	1198		1
LFT524WW	24	165-240	G13	Warm White	3000	2300	320°	26	1513	1500	F	1
LFT524CW	24	165-240	G13	Cool White	4000	2500	320°	26	1513	1500		1
LFT524DL	24	165-240	G13	Daylight	6500	2550	320°	26	1513	1500		1
LFT628CW	28	165-240	G13	Cool White	4000	2900	320°	28	1780	1763		1
LFT628DL	28	165-240	G13	Daylight	6500	3000	320°	28	1780	1763	E	1

* See website for fitting instructions. Crompton Lamps recommends wiring directly to mains for optimum efficiency.

* 6ft LED T8 Tubes have a 25,000 hour life cycle, 12,500 switching cycles 6 4 year warranty.





LED T8 full glass tube with internal diffused coating providing 320° light output. Energy saving with low power consumption. Includes LED starter for direct retrofit into existing single battens.*

- 40,000 hour life, 15,000 switching cycles
- 3000K warm white, 4000K cool white or 6500K daylight colour options
- Colour rendering index Ra≥80
- Standard 2ft, 3ft, 4ft, 5ft or 6ft T8 lengths
- Ambient operating temperature -20°C to 50°C
- No mercury, no warping, no bending
- No discolouration of light over life of tube
- Not suitable for dimming
- Not suitable for emergency circuits
- Recommended for indoor use only
- Supplied in a rigid 2mm cardboard tube to minimise transportation damage















Manufacturers Warranty 2ft, 3ft, 4ft & 5ft T8 tubes



Manufacturers Warranty



rompton LAMPS



LED T8 FULL GLASS FOODSAFE TUBE

With Foodsafe Shatterproof Coating

We now provide a range of full glass tube coatings for fragment retention. Our foodsafe coating, which is IEC 61549 compliant and can also used for long life lamps is recognisable by a green band.

Crompton shatterproof tubes are full glass tubes coated in a special material with the sole purpose of fragment retention. A glass tube breakage can put a costly stop to production, as well as obvious health risks that glass fragments can create.

A common misconception is that the glass tube itself is shatterproof, when in fact it is the sleeve acting as an aid to glass retention. The material is either extruded or heat shrunk to a lamp, acting as a glass collector should the lamp itself shatter.











Manufacturers Warranty 2ft, 3ft, 4ft & 5ft T8 tubes



Manufacturers Warranty 6ft T8 tubes





Product Code	Watts (W)	Volts (V)	Cap	Colour Appearance	Colour Temp	Total Lumens	Beam Angle	Di	mensio (mm)	ns	Energy Rating	Order Qty
					(K)	(lm)		Dia	L1	L2		
Single Carton												
LFT29WW-SF	9	165-240	G13	Warm White	3000	800	320°	26	602	588	F	36
LFT29CW-SF	9	165-240	G13	Cool White	4000	810	320°	26	602	588	G	36
LFT29DL-SF	9	165-240	G13	Daylight	6500	900	320°	26	602	588	F	36
LFT314WW-SF	14	165-240	G13	Warm White	3000	1100	320°	26	906	894	F	36
LFT314CW-SF	14	165-240	G13	Cool White	4000	1200	320°	26	906	894	F	36
LFT314DL-SF	14	165-240	G13	Daylight	6500	1300	320°	26	906	894	F	36
LFT422WW-SF	22	165-240	G13	Warm White	3000	1950	320°	26	1212	1198	F	36
LFT422CW-SF	22	165-240	G13	Cool White	4000	2050	320°	26	1212	1198	F	36
LFT422DL-SF	22	165-240	G13	Daylight	6500	2150	320°	26	1212	1198	F	36
LFT524WW-SF	24	165-240	G13	Warm White	3000	2300	320°	26	1513	1500	F	36
LFT524CW-SF	24	165-240	G13	Cool White	4000	2500	320°	26	1513	1500	F	36
LFT524DL-SF	24	165-240	G13	Daylight	6500	2550	320°	26	1513	1500	F	36
LFT628CW-SF	28	165-240	G13	Cool White	4000	2900	320°	28	1780	1763	F	36
LFT628DL-SF	28	165-240	G13	Daylight	6500	3000	320°	28	1780	1763	F	36

* 6ft LED T8 Tubes have a 25,000 hour life cycle, 12,500 switching cycles 8 4 year warranty.



5ft / 1500mm

Tel: 01274 657 088

Email: sales@cromptonlamps.com Web: www.cromptonlamps.com





Web: www.cromptonlamps.com

Email: sales@cromptonlamps.com

Tel: 01274 657 088

LED T5 FULL GLASS TUBE

Direct Retrofit Into Existing Luminaires



Product Code	Watts (W)	Сар	Colour Appearance	Colour Temp			Compatible Ballast**	Dir	mension (mm)	ns	Energy Rating	Order Qty
				(K)	(Im)		(VV)	Dia	L1	L2		
Single Carton												
9752	8	G5	Warm White	3000	760	270°	14	16	563	549	E	1
5570	8	G5	Cool White	4000	780	270°	14	16	563	549	E	- 1
9769	12	G5	Warm White	3000	1100	270°	21	16	863	849	G	- 1
5587	12	G5	Cool White	4000	1100	270°	21	16	863	849	G	- 1
9783	20	G5	Warm White	3000	2300	270°	35	16	1463	1449	F	1

^{*}See website for fitting instructions.
** See website for list of compatible electronic ballasts. The performance of this lamp is determined by the fitting to which it is installed.

Crompton Lamps LED T5 Full Glass Tube cannot be wired direct, lamp design requires ballast to operate

LED T5 full glass tube with external diffused sleeve providing 270° light output. Energy saving with low power consumption. Direct retrofit into existing luminaires with no rewiring required*. Instant full light.

- 40,000 hour life, 15,000 switching cycles
- 3000K Warm White or 4000K cool white
- Standard 2ft, 3ft, 4ft or 5ft T5 lengths
- Colour rendering index Ra≥82
- Ambient operating temperature -20°C to 50°C
- No mercury or hazardous materials
- No warping, no bending
- No discolouration of light over
- Not suitable for dimming
- Not suitable for high-output fixtures
- Not suitable for emergency circuits
- Recommended for indoor use only
- Supplied in a rigid 2mm cardboard tube to minimise transportation damage



3000K

4000K










Manufacturers Warranty



rompton LAMPS





Direct To Mains For Maximum Efficiency

LED T5 full glass tube with external diffused sleeve providing 270° light output. Energy saving with low power consumption. Direct to mains for maximum efficiency no ballast required*. Instant full light.

- 40,000 hour life
- 15,000 switching cycles
- 4000K cool white
- Available in 2ft, 3ft, 4ft or 5ft T5 lengths
- Colour rendering index Ra≥80
- Ambient operating temperature -20°C to 50°C
- No mercury no warping, no bending
- No discolouration of light over life of tube
- Not suitable for dimming
- Not suitable for emergency circuits
- Recommended for indoor use only
- Supplied in a rigid 2mm cardboard tube to minimise transportation damage














Manufacturers Warranty





Product Code	Watts (W)	Volts (V)	Cap	Cap Colour Appearance		Total Lumens	Beam Angle	Di	mensio (mm)	ns	Energy Rating	Order Qty
					(K)	(lm)		Dia	L1	L2		
Single Carton												
12080	8	240	G5	Cool White	4000	780	270°	16	563	549		1
12097	12	240	G5	Cool White	4000	1100	270°	16	863	849		1
12066	16	240	G5	Cool White	4000	1580	270°	16	1163	1149		1
12073	20	240	G5	Cool White	4000	2400	270°	16	1463	1449		1

* Direct to mains only. Do not run with a ballast, re-wiring by a qualified person may be required, see website for instructions.





Tel: 01274 657 088

Email: sales@cromptonlamps.com Web: www.cromptonlamps.com

G5 Cap



Tel: 01274 657 088

Email: sales@cromptonlamps.com Web: www.cromptonlamps.com

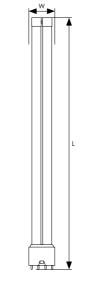




LED PLL DIRECT TO MAINS

Direct to Mains For Maximum Efficiency

Product Code	Watts (W)	Сар	Colour Appearance	Colour Temp	Total Lumens	CFL Equivalent	Dir	mensio (mm)	ns	Energy Rating	Order Qty
				(K)	(lm)	(VV)	Dia	Н	L		
Single Carton											
12059	25	2G11	Cool White	4000	2700	55	43	24	541	F	1



 (\cdots)

Energy saving LED PLL Direct to mains for maximum efficiency no ballast required* - ideal for multiple commercial applications. Featuring a full glass body with same dimensions as CFL PLL. No mercury or hazardous materials. Instant full light, with no warm-up time.

- 40,000 hour life
- 15,000 switching cycles
- 4000K cool white
- 280° beam angle
- Colour rendering index Ra≥80
- 2G11 cap
- Opal white finish
- Not suitable for dimming
- Not suitable for emergency circuits
- Recommended for indoor use only













Manufacturers Warranty





use in shaver lamps, picture lights and concealed lighting. Energy saving with low power consumption.

- 15,000 hour life
- 10,000 switching cycles
- 2700K warm white or 4000K cool white colour options
- Colour rendering index Ra≥80
- Opal finish
- Instant full light

15,000

2700K 4000K

- Standard 221mm or 284mm lengths
- Not suitable for dimming
- Recommended for indoor use only

≥80

Manufacturers Warranty



LED DOUBLE ENDED TUBULAR

Product Code	Watts (W)	Volts (V)	Cap	Colour Appearance	Colour Temp	Total Lumens	Incandescent Equivalent	Dimer (m		Energy Rating	Order Qty
					(K)	(lm)	(VV)	Dia	L1		
Single Carton											
5624	3.5	240	SCC-S15	Warm White	2700	300	30	26	221	F	1
8854	3.5	240	SCC-S15	Cool White	4000	410	35	26	221		1
5631	6	240	SCC-S15	Warm White	2700	500	40	26	284	F	1
8861	6	240	SCC-S15	Cool White	4000	650	50	26	284		1





 (\cdot)

SCC-S15 Cap

Tel: 01274 657 088

Email: sales@cromptonlamps.com Web: www.cromptonlamps.com





Tel: 01274 657 088

Email: sales@cromptonlamps.com Web: www.cromptonlamps.com





LED DIMMABLE AR111

Includes LED Driver

LED R7s Energy Saving LED Linear Retrofit Lamp

LED dimmable AR111 complete with LED driver. Energy saving with low power consumption. Typical uses include bars, restaurants, retail display and hotels.

- 35,000 hour life
- 17,500 switching cycles
- LED COB technology
- 2700K warm white or 4000K cool white colour options
- Colour rendering index Ra≥80
- Includes constant current LED driver**
- Dimmable compatible with most LED dimmers***
- For use in display lighting
- Recommended for indoor use only

Energy efficient LED linear retrofit lamp an ideal replacement for halogen 78mm or 118mm linear lamps. Widely used in internal fittings such as mother & child floor lamps, up-lighters and ceiling lights.

- 20,000 hour life
- 50,000 switching cycles
- 6W/610lm/≈50W equivalent
- 9W/790lm/≈70W equivalent
- 3000K warm white colour temperature
- Colour rendering index Ra≥82
- R7s cap
- Not suitable for dimming
- Instant full light



10994 6 240 R7s Warm White 3000 610 50 20 78

Product Code	Watts (W)	Volts (V)	Colour Appearance	Colour Temp	Useful Lumens	Total Lumens	Approx. Halogen	Beam Angle	Dimer (mi		Energy Rating	Order Qty
				(K)	(lm)	(lm)	Equiv.(W)		Dia	Н		
Single Carton												
3002	10	240	Warm White	2700	930	1025	75	30°	110	43	E	- 1
3026	14	240	Warm White	2700	830	1400	100	30°	110	43		1

* For energy consumption, add 10% to rated power to calculate rated power correction for external LED driver.

** Lamp must be used in conjunction with included LED driver. LED driver 240V input voltage.*** Lamp is compatible with most dimmer switches, please refer to website for up-to-date list of compatible dimmer switches.

Dimmer compatibility: https://www.cromptonlamps.com/files//04ca0313-3714-4861-8541-a9f500bb62be/led_ar111.pdf

















Manufacturers Warranty









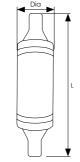




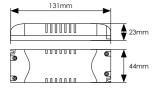


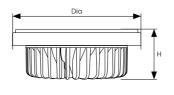
Manufacturers Warranty











Tel: 01274 657 088

Email: sales@cromptonlamps.com Web: www.cromptonlamps.com





Tel: 01274 657 088

Email: sales@cromptonlamps.com Web: www.cromptonlamps.com





LED LAMPS

Energy Saving Retrofit LED GX53 Lamp

LED G9/G4

LED LAMPS

LED G4 Silicon & LED G9 Capsule



Energy saving LED GX53 retrofit lamp with extremely low power consumption. Opal finish. Not suitable for dimming.

- 25,000 hour life
- 12,500 switching cycles
- 2700K warm white or 4000K cool white colour options
- Colour rendering index Ra≥80
- Opal Finish
- For use in downlights and under kitchen cabinets, ideal for use in pantries and cloak-rooms
- Unique design produces all over illumination with no spotting
- Not suitable for dimming
- Recommended for indoor use only

High efficiency LED G4* Silicon and G9 capsule lamps for display and accent light fixtures.

- 25,000 hour life, 15,000 switching cycles
- 2700K warm white or 4000K cool white
- Colour rendering index Ra≥80
- G9 Lightweight plastic opaque casing
- G9 Not suitable for enclosed fittings or with insufficient means of heat dissipation
- Not suitable for dimming
- Recommended for indoor use only





Product Code	Watts (W)	Volts (V)	Cap	Colour Appearance	Colour Temp	Useful Lumens	Total Lumens	CFL Equiv.	Beam Angle	Dimer (mi		Energy Rating	Order Qty
					(K)	(lm)	(lm)	(VV)		Dia	Н		
Single C	arton												
12684	5	240	GX53	Warm White	2700	400	510	- 11	110°	75	25	E	- 1
12691	5	240	GX53	Cool White	4000	420	530	11	110°	75	25		1















Manufacturers Warranty













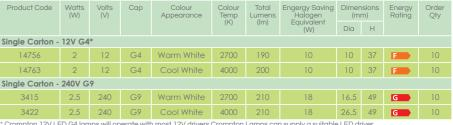
2700K

4000K



Manufacturers Warranty

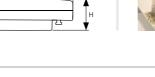




* Crompton 12V LED G4 lamps will operate with most 12V drivers Crompton Lamps can supply a suitable LED driver (Part number: LEDDRIVER20W) which is guaranteed to drive 10x 2W LED G4. Contact Crompton Lamps for more information or for prices of our LED Driver.















Tel: 01274 657 088

Email: sales@cromptonlamps.com Web: www.cromptonlamps.com





Tel: 01274 657 088

Email: sales@cromptonlamps.com Web: www.cromptonlamps.com





LED APPLIANCE

LED Miniatures Filament Cooker Hood and Pygmy/Fridge/Sign



Product Code	Watts (W)	Volts (V)	Cap	Colour Appearance	Colour Temp	Total Lumens	Incandescent Equivalent	Dimer (m	nsions m)	Energy Rating	Order Qty
					(K)	(lm)	(VV)	Dia	Н		
Single Carton -	Cooke	er Hoo	d								
12837	4.7	240	SES-E14	Warm White	2700	440	40	26	90	E	10
12844	4.7	240	SES-E14	Cool White	4000	440	40	26	90	E	10
Single Carton - Pygmy/Sign/Fridge											
12820	2.7	240	SES-E14	White	2700	280	27	26	62		10

Special purpose LED retrofit miniature lamps with extremely low power consumption.

LED Filament Cooker Hood

- 10,000 hour life, 50,000 switching cycles
- 2700K warm white or 4000K cool white colour options
- Colour rendering index Ra≥80
- Not suitable for dimming
- Recommended for indoor use only

LED Pygmy/Sign/Fridge

- 25,000 hour life, 50,000 switching cycles
- 2700K white
- Colour rendering index Ra≥80
- Can be used outdoors in a suitable IP65 rated socket
- \bullet Ambient operating temperature of -20°C to 30°C
- Not suitable for dimming

Cooker Hood







Pygmy







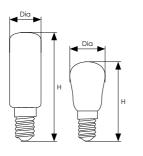
Manufacturers Warranty Cooker Hood



Manufacturers Warranty Pygmy/Fridge/Sign











LED PAR LED PAR30 and PAR38 Dimmable Lamps

LED PAR (Pressed Aluminium Reflector) lamps feature a glass enclosure and highly reflective aluminium coating applied internally.

- 25,000 hour life
- 12,500 switching cycles
- ES-E27 cap
- Colour rendering index Ra≥80
- Prismatic lens
- Dimmable Compatible with most LED dimmers*
- Can be used outdoors when fitted in a suitable IP65 rated fitting









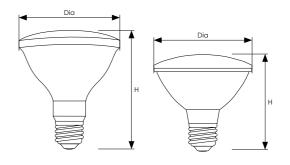






ı - PAR30 [Dimmab	lo*	(K)	(IM)	(III)	(VV)		Dia	Н			
- PAR30 E	Dimmab	lo*		<) (lm) (lm)								
ingle Carton - PAR30 Dimmable*												
240	ES-E27	Warm White	3000	850	900	100	30°	95	92	F	- 1	
Single Carton - PAR38 Dimmable*												
5 240	ES-E27	Warm White	3000	1300	1500	120	30°	130	120	E	- 1	
1	- PAR38 I	- PAR38 Dimmab 5 240 ES-E27	- PAR38 Dimmable* 5 240 ES-E27 Warm White	- PAR38 Dimmable* 5 240 ES-E27 Warm White 3000	- PAR38 Dimmable* 5 240 ES-E27 Warm White 3000 1300	PAR38 Dimmable* 5 240 ES-E27 Warm White 3000 1300 1500	FAR38 Dimmable* 5 240 ES-E27 Warm White 3000 1300 1500 120	FAR38 Dimmable* 5 240 ES-E27 Warm White 3000 1300 1500 120 30°	FAR38 Dimmable* 5 240 ES-E27 Warm White 3000 1300 1500 120 30° 130	FAR38 Dimmable* 5 240 ES-E27 Warm White 3000 1300 1500 120 30° 130 120	- PAR38 Dimmable*	

Dimmer compatibility: https://www.cromptonlamps.com/files//08454ec3-585c-45b6-a7ac-aeb300b4bab9/led_par38_dimmable.pdf





Tel: 01274 657 088

Email: sales@cromptonlamps.com Web: www.cromptonlamps.com





Tel: 01274 657 088

Email: sales@cromptonlamps.com Web: www.cromptonlamps.com





LED LAMPS

LED COLOUR FILAMENT GLS

Harlequin GLS Lamps





LED filament coloured harlequin GLS shaped translucent lamp, available in a choice of vibrant colours. The coating is applied internally and is fade resistant. The lamps can be used outdoors in an IP65 rated socket. They are ideal for decorative festoons and also suitable for internal use.

- Internally coated for fade resistant
- 15,000 hour life
- 20,000 switching cycles
- Choice of blue, green, orange, pink, purple, red, white and yellow
- BC-B22d or ES-E27 cap
- Can be used outdoors in a suitable IP65 rated socket





- Not suitable for dimming



LED filament coloured harlequin round

- Internally coated for fade resistant vibrant colour
- 15,000 hour life
- 20,000 switching cycles
- Choice of blue, green, orange, pink, purple, red, white and yellow
- BC-B22d or ES-E27 cap
- Can be used outdoors in a suitable IP65 rated socket
- Not suitable for dimming



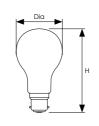
LED COLOUR FILAMENT ROUND

Harlequin Round Lamps

Product Code	Watts (W)	Volts (V)	Cap	Finish	Dimer (m		Energy Rating	Order Qty
					Dia	Н		
Single Carton								
13650	4.5	240	BC-B22d	Blue	60	102	G	1
13667	4.5	240	ES-E27	Blue	60	104	G	1
13674	4.5	240	BC-B22d	Green	60	102		1
13681	4.5	240	ES-E27	Green	60	104		1
13698	4.5	240	BC-B22d	Orange	60	102	G	1
13704	4.5	240	ES-E27	Orange	60	104	G	1
13711	4.5	240	BC-B22d	Pink	60	102	G	1
13728	4.5	240	ES-E27	Pink	60	104	G	1
13735	4.5	240	BC-B22d	Purple	60	102	G	1
13742	4.5	240	ES-E27	Purple	60	104	G	1
13759	4.5	240	BC-B22d	Red	60	102	G	1
13766	4.5	240	ES-E27	Red	60	104	G	1
13773	4.5	240	BC-B22d	White	60	102		1
13780	4.5	240	ES-E27	White	60	104		1
13797	4.5	240	BC-B22d	Yellow	60	102		1
13803	4.5	240	ES-E27	Yellow	60	104		1



















Manufacturers Warranty











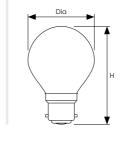




Manufacturers Warranty



Product Code	Watts (W)	Volts (V)	Cap	Finish	Dimensions (mm)		Energy Rating	Order Qty	
					Dia	Н			
Single Carton	Single Carton								
13810	4.5	240	BC-B22d	Blue	45	76.5	G	1	
13827	4.5	240	ES-E27	Blue	45	78	G	1	
13834	4.5	240	BC-B22d	Green	45	76.5		1	
13841	4.5	240	ES-E27	Green	45	78		1	
13858	4.5	240	BC-B22d	Orange	45	76.5	G	1	
13865	4.5	240	ES-E27	Orange	45	78	G	1	
13872	4.5	240	BC-B22d	Pink	45	76.5	G	1	
13889	4.5	240	ES-E27	Pink	45	78	G	1	
13896	4.5	240	BC-B22d	Purple	45	76.5	G	1	
13902	4.5	240	ES-E27	Purple	60	78	G	1	
13919	4.5	240	BC-B22d	Red	45	76.5	G	1	
13926	4.5	240	ES-E27	Red	45	78	G	1	
13933	4.5	240	BC-B22d	White	45	76.5		1	
13940	4.5	240	ES-E27	White	45	78	E	1	
13957	4.5	240	BC-B22d	Yellow	45	76.5	E	1	
13964	4.5	240	ES-E27	Yellow	45	78	E	1	









Email: sales@cromptonlamps.com Web: www.cromptonlamps.com





Tel: 01274 657 088


Email: sales@cromptonlamps.com Web: www.cromptonlamps.com



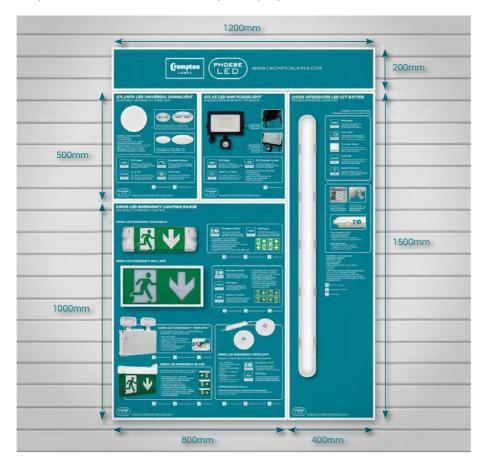


MODULAR POS

High Quality Modular POS Dsiplay



Designed and developed to be versatile and offer a high impact display, our modular POS product display allows you to create an impressive, eye-catching bespoke display of our products. Boards are pre-wired, simple and fast to install and ready to display.




Tel: 01274 657 088

Email: sales@cromptonlamps.com

Web: www.cromptonlamps.com

- Gaps for wiring
- Products arrive pre-wired and already
- 10mm extra strong foamex board
- 50mm depth for easy maintenance

agent or call the customer service team





Crompton LAMPS





- Fast and easy install
- Strong wooden support battens
- Add multiple products
- attached

For further info, please request with your on 01274 657 088.



Melana

Lykos





Atlas Mini



Atlanta





Header Boards (Available in 3 sizes)

Oracle

Product Code	Product Description				Order Qty
		D	Н	W	
Single Carton					
ZPOSHBSMALL	Modular POS Small Header Board	50	200	800	1
ZPOSHBMEDIUM	Modular POS Medium Header Board	50	200	1200	1
ZPOSHBLARGE	Modular POS Large Header Board	50	200	1600	1
ZPOSATLANTABOARD	Modular POS Atlanta Board	50	500	400	1
ZPOSATLASBOARD	Modular POS Atlas Board	50	500	400	1
ZPOSKRIOSBOARD	Modular POS Krios Board	50	1000	800	1
ZPOSLYKOSBOARD	Modular POS Lykos Board	50	1500	400	1
ZPOSMELANABOARD	Modular POS Melana Board	50	1000	800	1
ZPOSORACLEBOARD	Modular POS Oracle Board	50	1500	400	1
ZPOSSAVOCABOARD	Modular POS Savoca Board	50	500	800	1

Tel: 01274 657 088

Email: sales@cromptonlamps.com Web: www.cromptonlamps.com







Foamex A4 Trade Counter Display. with recessed downlight with small footprint.

Supplied fitted with a choice of Phoebe LED Firesafe, Spectrum or Atlanta 6.5W downlights

For further info, please request with your agent or call the customer service team on 01274 657 088.

Cardboard display stand with 4 heavy duty shelves and leaflet holder.
For customers who purchase a LED Stock Profile
Supplied flat pack with assembly instructions.

For further info, please request with your agent or call the customer service team on 01274 657 088.



Product Code	Product Description			
Single Carton				
ZPOS-STAND	Cardboard display stand for Crompton Lamps/Phoebe LED	1		

Product Code	Product Description				
Single Carton					
ZPOSFIRESAFE	Foamex display stand for Firesafe Downlight	1			
ZPOSSPECTRUM	Foamex display board for Spectrum Downlight	1			
ZPOSATLANTA	Foamex display board for Atlanta Downlight	1			

Tel: 01274 657 088

Email: sales@cromptonlamps.com **Web:** www.cromptonlamps.com





Tel: 01274 657 088

Email: sales@cromptonlamps.com **Web:** www.cromptonlamps.com





PRODUCT POS

LED LAMP DISPLAYS

Smart Range POS Light Bar & LED Lamp Display Unit





Product Code	Product Description	Order Qty
Single Carton		
ZPOSSMART	Smart Range Display Stand	1
ZPOSLIGHTBAR2019	LED Lamp Display Stand	1

Display stands for the Crompton Lamps LED Smart Light Range & LED lamps

For further info, please request with your agent or call the customer service team on 01274 657 088.

PROMOTIONAL ITEMS

Variety of Branded Promotional Items

Branded promotional items

For further info, please request with your agent or call the customer service team on 01274 657 088.













Product Code	Product Description
Single Carton	
ZTRAVELMUG	450ml Travel Mug
ZCARPENCIL	Carpenters Pencil
ZWINSTICK	A6 Window Sticker
ZDIGPEN	Ball Point Pen
ZBAGS2014	Exhibition Bag
ZBOTTLEOPENER	Bottle Opener Key Ring

Tel: 01274 657 088

Email: sales@cromptonlamps.com Web: www.cromptonlamps.com





Tel: 01274 657 088

Email: sales@cromptonlamps.com Web: www.cromptonlamps.com





PROMOTIONAL

Product Code Index

0-4-	Product Description Cap	D	0-4-	Product Description	Cap	D	On de	Product Description	Сар	D
Code		Page	Code	5.5W LED Candle Thermal Plastic 4000K		Page	Code	· ·	ВС	Page
3415	· ·	139	11342			116	12363			103
3422	2.5W LED G9 Capsule 4000K G9	139	11359		SES	116	12370		SES	103
4184	5W LED GLS Clear Filament Dim 2700K BC	106	11366	5.5W LED Candle Thermal Plastic 6500K		116	12417	18W LED Smart Flexi-strip RGB & 2700-6500	DK	105
4191	5W LED GLS Clear Filament Dim 2700K ES	106	11373	5.5W LED Candle Thermal Plastic 6500K	ES	116	12431	100W LED Keto Highbay 90° 4000K		54
4207	7.5W LED GLS Clear Filament Dim 2700K BC	106	11380	5.5W LED Candle Thermal Plastic 6500K	SES	116	12448	150W LED Keto Highbay 90° 4000K		54
4214	7.5W LED GLS Clear Filament Dim 2700K ES	106	11496	5.5W LED Round Thermal Plastic 2700K	BC	118	12455	200W LED Keto Highbay 90° 4000K		54
4221	5W LED ST65 Antique Filament Dim 2200K BC	112	11502	5.5W LED Round Thermal Plastic 2700K	SBC	118	12462	100W LED Keto Highbay 60° 4000K		54
4238	5W LED ST65 Antique Filament Dim 2200K ES	112	11519	5.5W LED Round Thermal Plastic 2700K	ES	118	12479	150W LED Keto Highbay 60° 4000K		54
4245	7.5W LED ST65 Antique Fil. Dim 2200K BC	112	11526	5.5W LED Round Thermal Plastic 2700K	SES	118	12486	200W LED Keto Highbay 60° 4000K		54
4252	7.5 LED ST65 Antique Filament Dim 2200K ES	112	11533	5.5W LFD Round Thermal Plastic 4000K	BC	118	12493	20W 5M LED Warm White Flexi-Strip Kit		66
	5W LED G80 Antique Filament Dim 2200K BC	112		5.5W LED Round Thermal Plastic 4000K	ES	118		20W 5M LED Cool White Flexi-Strip Kit		66
4269			11540				12509	· · · · · · · · · · · · · · · · · · ·		_
4276	5W LED G80 Antique Filament Dim 2200K ES	112	11557	5.5W LED Round Thermal Plastic 4000K	SES	118	12516	32W 5M LED RGB Flexi-Strip Kit		66
4283	5W LED G95 Antique Filament Dim 2200K BC	112	11564	5.5W LED Round Thermal Plastic 6500K	BC	118	12523	WW/CW Flexi-strip Driver Kit		66
4290	5W LED G95 Antique Filament Dim 2200K ES	112	11571	5.5W LED Round Thermal Plastic 6500K	ES	118	12530	RGB Flexi-strip Driver Kit		66
4306	7.5W LED G125 Antique Fil. Dim 2200K BC	112	11588	5.5W LED Round Thermal Plastic 6500K	SES	118	12547	Accessory Kit for LED Flexi-Strip		66
4313	7.5W LED G125 Antique Fil. Dim 2200K ES	112	11694	5.5W LED GLS Thermal Plastic 2700K	BC	114	12554	10W LED Atlas Mini Floodlight 4000K		62
4870	4.5W LED Glass SMD GU10 2700K GU10	124	11700	5.5W LED GLS Thermal Plastic 2700K	ES	114	12561	20W LED Atlas Mini Floodlight 4000K		62
4887	4.5W LED Glass SMD GU10 4000K GU10	124	11717	8.5W LED GLS Thermal Plastic 2700K	BC	114	12578	30W LED Atlas Mini Floodlight 4000K		62
5570	8W LED Glass T5 Tube 4000K G5	132	11724	8.5W LED GLS Thermal Plastic 2700K	ES	114	12585	40W LED Atlas Mini Floodlight 4000K		62
5587	12W LED Glass T5 Tube 4000K G5	132	11731	8.5W LED GLS Thermal Plastic 4000K	BC	114	12592	10W LED Atlas Mini Floodlight PIR 4000K		62
-	3.5W LED DET 2700K SCC-\$15			8.5W LED GLS Thermal Plastic 4000K	ES		-	20W LED Atlas Mini Floodlight PIR 4000K		62
5624		135	11748			114	12608	-		
5631	6W LED DET 2700K SCC-\$15	135	11755	11W LED GLS Thermal Plastic 2700K	BC	114	12615	30W LED Atlas Mini Floodlight PIR 4000K		62
5938	5W LED GLS Pearl Filament Dim 2700K BC	109	11762	11W LED GLS Thermal Plastic 2700K	ES	114	12622	40W LED Atlas Mini Floodlight PIR 4000K		62
5945	5W LED GLS Pearl Filament Dim 2700K ES	109	11779	11W LED GLS Thermal Plastic 4000K	BC	114	12639	8.5W LED Firesafe Downlight 3000/4000/65	500K	14
5952	7.5W LED GLS Pearl Filament Dim 2700K BC	109	11786	11W LED GLS Thermal Plastic 4000K	ES	114	12691	5W LED GX53 4000K	GX53	138
5969	7.5W LED GLS Pearl Filament Dim 2700K ES	109	11793	11W LED GLS Thermal Plastic 6500K	BC	114	12707	3W LED R39 TP Reflector 2700K	SES	120
6102	5W LED Dim Glass SMD GU10 2700K GU10	124	11809	11W LED GLS Thermal Plastic 6500K	ES	114	12714	6W LED R50 TP Reflector 2700K	SES	120
6119	5W LED Dim Glass SMD GU10 4000K GU10	124	11816	11W LED GLS Thermal Plastic Dim 2700K	BC	115	12721	8W LED R63 TP Reflector 2700K	ES	120
6607	6W LED ST64 Antique Spiral Fil. Dim 2200K ES	113	11823	11W LED GLS Thermal Plastic Dim 2700K	ES	115	12738		ES	120
	6W LED G80 Antique Spiral Fil. Dim 2200K BC			11W LED GLS Thermal Plastic Dim 4000K					BC.	_
6614		113	11830			115	12769			107
6621	6W LED G80 Antique Spiral Fil. Dim 2200K ES	113	11847	11W LED GLS Thermal Plastic Dim 4000K		115	12776		ES	107
7130	5W LED Candle Clear Filament Dim 2700K BC	107	11854	11W LED GLS Thermal Plastic Dim 6500K	BC	115	12783	6.5W LED Candle Clear Filament 2700K	SES	107
7147	5W LED Candle Clear Filament Dim 2700K SBS	107	11861	11W LED GLS Thermal Plastic Dim 6500K	ES	115	12790	6.5W LED Round Clear Filament 2700K	BC	107
7154	5W LED Candle Clear Filament Dim 2700K ES	107	11878	15W LED GLS Thermal Plastic 2700K	BC	114	12806	6.5W LED Round Clear Filament 2700K	ES	107
7161	5W LED Candle Clear Filament Dim 2700K SES	107	11885	15W LED GLS Thermal Plastic 2700K	ES	114	12813	6.5W LED Round Clear Filament 2700K	SES	107
7178	5W LED Candle Pearl Filament Dim 2700K BC	110	11892	14W LED GLS Thermal Plastic Dim 2700K	BC	115	12820	2.7W LED Pygmy/Fridge/Sign 2700K	SES	140
7185	5W LED Candle Pearl Filament Dim 2700K SBC	110	11908	14W LED GLS Thermal Plastic Dim 2700K	ES	115	12837	4.7W LED Filament Cooker Hood 2700K	SES	140
7192	5W LED Candle Pearl Filament Dim 2700K ES	110	11915	9W LED 110V GLS Special Purpose 2700K	BC.	121	12844	4.7W LED Filament Cooker Hood 4000K	SES	140
7208	5W LED Candle Pearl Filament Dim 2700K SES	110	11922	9W LED 110V GLS Special Purpose 2700K		121	12851	8.5W LED Firesafe Downlight 3000/4000/65		18
	5W LED Round Clear Filament Dim 2700K BC							-		
7215		107	12042	9W LED 110V GLS Special Purpose 4000K		121	12684		GX53	138
7222	5W LED Round Clear Filament Dim 2700K SBC	107	12059	25W LED Direct to Mains PLL 4000K	2G11	134	13452	· ·	GU10	127
7239	5W LED Round Clear Filament Dim 2700K ES	107	12066	16W LED Glass Mains T5 Tube 4000K	G5	133	13469	· ·	GU10	127
7246	5W LED Round Clear Filament Dim 2700K SES	108	12073	20W LED Glass Mains T5 Tube 4000K	G5	133	13476	5W LED Candle TP Dim 2700K	BC	117
7253	5W LED Round Pearl Filament Dim 2700K BC	110	12080	8W LED Glass Mains T5 Tube 4000K	G5	133	13483	5W LED Candle TP Dim 2700K	ES	117
7260	5W LED Round Pearl Filament Dim 2700K SBC	110	12097	12W LED Glass Mains T5 Tube 4000K	G5	133	13490	5W LED Candle TP Dim 2700K	SES	117
7277	5W LED Round Pearl Filament Dim 2700K ES	110	12103	100W LED Atlas Commercial Floodlight 4	000K	58	13506	5W LED Candle TP Dim 4000K	BC	117
7284	5W LED Round Pearl Filament Dim 2700K SES	110	12110	150W LED Atlas Commercial Floodlight 4	000K	58	13513	5W LED Candle TP Dim 4000K	ES	117
8854	3.5W LED DET 4000K SCC-S15	135	12127	200W LED Atlas Commercial Floodlight 4		58	13520		SES	117
8861	6W LED DET 4000K SCC-\$15	135	12134	5W LED Bent-tip Candle Fil. Dim 2700K	BC		13537		BC	117
		_		,		108				_
9127		136	12141	5W LED Bent-tip Candle Fil. Dim 2700K	SBC	108	13544		ES	117
9738	5.5W LED Sunset Dim GU10 3000K-2200K GU10	126	12158	5W LED Bent-tip Candle Fil. Dim 2700K	ES	108	13551		SES	117
9752	8W LED Glass T5 Tube 3000K G5	132	12165	5W LED Bent-tip Candle Fil. Dim 2700K	SES	108	13568		BC	119
9769	12W LED Glass T5 Tube 3000K G5	132	12172	6.5W LED Atlanta Downlight Dimmable 3	1000K	26	13575	5W LED Round Thermal Plastic 2700K	ES	119
9783	20W LED Glass T5 Tube 3000K G5	132	12189	6.5W LED Atlanta Downlight Dimmable 4	1000K	26	13599	5W LED Round Thermal Plastic 4000K	BC	119
10505	Spectrum Black Bezel	22	12196	18.5W LED Atlanta Downlight Dimmable	3000K	26	13605	5W LED Round Thermal Plastic 4000K	ES	119
10512	Spectrum Antique Brass Bezel	22	12202	18.5W LED Atlanta Downlight Dimmable	4000K	26	13612	5W LED Round Thermal Plastic 4000K	SES	119
10536	18.5W LED Atlanta Universal Downlight 3000K	26	12219	40W LED 4ft Photius Batten 3000/4000/60		30	13629		BC	119
	18.5W LED Atlanta Universal Downlight 4000K	26	12226	40W LED 4ft Photius Batten MW 3000/400		30	13636		ES	119
10543	-					_				_
10642	2.5W LED Antique Spiral Fil. Candle 2200K SES	113	12233	40W LED 4ft Photius Batten EM 3000/4000		30	13643		SES	119
10994	6W LED Linear R7s 3000K R7s	137	12240	60W LED 5ft Photius Batten 3000/4000/60		30	13650		BC	142
11014	9W LED Linear R7s 3000K R7s	137	12257	60W LED 5ft Photius Batten MW 3000/400	0/6000K	30	13667	4.5W LED GLS Colour Filament Blue	ES	142
11229	5W LED Thermal Plastic SMD GU10 3000K GU10	123	12264	60W LED 5ft Photius Batten EM 3000/4000)/6000K	30	13674	4.5W LED GLS Colour Filament Green	BC	142
11236	5W LED Thermal Plastic SMD GU10 4000K GU10	123	12301	8.5W LED Smart GLS 3000K	BC	102	13681	4.5W LED GLS Colour Filament Green	ES	142
11298	5.5W LED Candle Thermal Plastic 2700K BC	116	12318	8.5W LED Smart GLS 3000K	ES	102	13698	4.5W LED GLS Colour Filament Orange	BC	142
11304	5.5W LED Candle Thermal Plastic 2700K SBC	116	12325	8.5W LED Smart GLS RGB & 3000K	BC	102	13704		ES	142
11311	5.5W LED Candle Thermal Plastic 2700K ES	116	12332	8.5W LED Smart GLS RGB & 3000K	ES	102	13711		BC	142
		_							ES	142
11328	5.5W LED Candle Thermal Plastic 2700K SES	116	12349	8.5W LED Smart Candle 3000K	BC	103	13728			
11335	5.5W LED Candle Thermal Plastic 4000K BC	116	12356	8.5W LED Smart Candle 3000K	SES	103	13735	4.5W LED GLS Colour Filament Purple	BC	142

Code	Product Description Cap	Page	Code	Product Description Cap F
13742	4.5W LED GLS Colour Filament Purple ES	142	14480	40W LED Galanos Arteson 600 x 600 Panel 4000K
13759	4.5W LED GLS Colour Filament Red BC	142	14497	40W LED Galanos Arteson 600 x 600 Panel 6000K
	4.5W LED GLS Colour Filament Red ES	142		40W LED Galarios Arteson 1200 x 300 Panel 4000K
13766	4.5W LED GLS Colour Filament White BC		14503	Wire Suspension Kit for Galanos Arteson Panel
13773		142	14510	
13780	4.5W LED GLS Colour Filament White ES	142	14527	3-Hour Emergency Kit for Galanos Arteson Panel
13797	4.5W LED GLS Colour Filament Yellow BC	142	14534	600 x 600 Surface Mount Galanos Arteson Panel
13803	4.5W LED GLS Colour Filament Yellow ES	142	14541	1200 x 300 Surface Mount Galanos Arteson Panel
13810	4.5W LED Round Colour Filament Blue BC	143	14558	5W LED Candle TP Dim 2700K SBC
13827	4.5W LED Round Colour Filament Blue ES	143	14565	Krios Blade Suspension Kit
13834	4.5W LED Round Colour Filament Green BC	143	14572	Krios Blade Recessed Kit
13841	4.5W LED Round Colour Filament Green ES	143	14589	12W LED Savoca Ceiling Light Tri-colour
13858	4.5W LED Round Colour Filament Orange BC	143	14596	12W LED Savoca Ceiling Light MW Tri-colour
13865	4.5W LED Round Colour Filament Orange ES	143	14602	12W LED Savoca Ceiling Light EM Tri-colour
13872	4.5W LED Round Colour Filament Pink BC	143	14619	12W LED Savoca Ceiling Light MW/EM Tri-colour
13889	4.5W LED Round Colour Filament Pink ES	143	14626	18W LED Savoca Ceiling Light Tri-colour
13896	4.5W LED Round Colour Filament Purple BC	143	14633	18W LED Savoca Ceiling Light MW Tri-colour
13902	4.5W LED Round Colour Filament Purple ES	143	14640	18W LED Savoca Ceiling Light EM Tri-colour
13919	4.5W LED Round Colour Filament Red BC	143	14657	18W LED Savoca Ceiling Light MW/EM Tri-colour
13926	4.5W LED Round Colour Filament Red ES	143	14862	5W LED Glass SMD 12V MR16 4000K GU5.3
13933	4.5W LED Round Colour Filament White BC	143	14664	Smart Relay Switch
13940	4.5W LED Round Colour Filament White ES	143	14671	Intelligent Dimmer Switch
13957	4.5W LED Round Colour Filament Yellow BC	143	14688	White Eyelid Cover for Melana Bulkhead
13964	4.5W LED Round Colour Filament Yellow ES	143	14695	White Grill Cover for Melana Bulkhead
13971	4W LED Krios Emergency Bulkhead	78	14732	Phoebe LED Keto MiW Remote Control
13995	2.3W LED Krios Emergency Twin Spotlight	86	14756	2W LED G4 Capsule 2700K G4
14008	1W LED Krios Emergency Spotlight	82	14763	2W LED G4 Capsule 4000K G4
14005	1W LED Krios Emergency Spotlight Corridor Lens	82	14831	4W LED SMD 12V MR11 2700K GU4
	2W LED Krios Emergency Blade	_		4W LED SMD 12V MR11 4000K GU4
14022		70	14848	
14039	Krios Blade Legend Set - Arrow Up	70	14855	5W LED Glass SMD 12V MR16 2700K GU5.3
14046	Krios Blade Legend Set - Left/Right	70	14879	9.5W LED Dimmable PAR30 3000K ES
14060	1.8W LED Krios Emergency Wall Box	74	14886	15.5W LED Dimmable PAR38 3000K ES
14077	Krios Wall Box Legend Set - Arrow Up	74	14893	4.9W LED SMD Dimmable L1/GU10 2700K GU10
14084	Krios Wall Box Legend Set - Arrow Left	74	14909	4.9W LED SMD Dimmable L1/GU10 4000K GU10
14091	Krios Wall Box Legend Set - Arrow Right	74	14985	8W LED Orphica Commercial Downlight 4000K
14107	Phoebe LED Keto Microwave Sensor Module	54	14992	14W LED Orphica Commercial Downlight 4000K
14121	38W LED Galanos Arteson 600 x 600 Panel 3000K	42	15005	24W LED Orphica Commercial Downlight 4000K
14138	38W LED Galanos Arteson 600 x 600 Panel 4000K	42	15012	34W LED Orphica Commercial Downlight 4000K
14144	7W LED Crown Silver Filament 2700K ES-E27	111	15029	100W LED Keto Highbay Emergency 90° 4000K
14145	11/15W LED Melana Bulkhead Tri-colour	46	15036	150W LED Keto Highbay Emergency 90° 4000K
14152	11/15W LED Melana Bulkhead MW Tri-colour	46	15043	200W LED Keto Highbay Emergency 90° 4000K
14169	11/15W LED Melana Bulkhead EM Tri-colour	46	15050	100W LED Keto Highbay Emergency 60° 4000K
14176	11/15W LED Melana Bulkhead MW EM Tri-colour	46	15067	150W LED Keto Highbay Emergency 60° 4000K
14183	100W LED Atlas Com. Photocell Floodlight 4000K	58	15074	200W LED Keto Highbay Emergency 60° 4000K
14190	150W LED Atlas Com. Photocell Floodlight 4000K	58	15382	5W LED Round Thermal Plastic 2700K SES
14206	200W LED Atlas Com. Photocell Floodlight 4000K	58	12394-V2	5W LED Smart RGB & 3000K GU10 GU10
14251	20W LED 4ft Lykos Batten Tri-colour	38	12646-10	Firesafe Chrome Bezel 10 Pack
14268	20W LED 4ff Lykos Batten EM Tri-colour	38	9417b	10W LED Spectrum CCT/RGB Downlight
14275	30W LED 5ft Lykos Batten Tri-colour	38	LFT29CW	9W LED 2ft Glass T8 Tube 4000K G13
14282	30W LED 5ff Lykos Batten EM Tri-colour	38	LFT29CW-SF	9W LED 2ft FS Glass T8 Tube 4000K G13
14299	40W LED 4ft Lykos Batten HO Tri-colour		LFT29DL	9W LED 2ff Glass 18 Tube 6500K G13
	40W LED 4ft Lykos Batten EM HO Tri-colour	38		9W LED 2ff FS Glass T8 Tube 6500K G13
14305		38	LFT29DL-SF	
14312	60W LED 5ft Lykos Batten HO Tri-colour 60W LED 5ft Lykos Batten EM HO Tri-colour	38	LFT29WW	
14329	,	38	LFT29WW-SF	
14336	80W LED 6ff Lykos Batten HO Tri-colour	38	LFT314CW	14W LED 3ft Glass T8 Tube 4000K G13
14343	80W LED 6ff Lykos Batten EM HO Tri-colour	38	LFT314CW-SF	14W LED 3ft FS Glass T8 Tube 4000K G13
14350	20W LED 4ft Oracle Batten Tri-colour	34	LFT314DL	14W LED 3ff Glass T8 Tube 6500K G13
14367	20W LED 4ft Oracle Batten EM Tri-colour	34	LFT314DL-SF	14W LED 3ff FS Glass T8 Tube 6500K G13
14374	30W LED 5ft Oracle Batten Tri-colour	34	LFT314WW	14W LED 3ft Glass T8 Tube 3000K G13
14381	30W LED 5ft Oracle Batten EM Tri-colour	34	LFT314WW-SF	14W LED 3ff FS Glass T8 Tube 3000K G13
14398	40W LED 6ft Oracle Batten Tri-colour	34	LFT422CW	22W LED 4ft Glass T8 Tube 4000K G13
14404	40W LED 6ft Oracle Batten EM Tri-colour	34	LFT422CW-SF	22W LED 4ff FS Glass T8 Tube 4000K G13
14411	40W LED 4ft Oracle Batten HO Tri-colour	34	LFT422DL	22W LED 4ft Glass T8 Tube 6500K G13
14428	40W LED 4ft Oracle Batten EM HO Tri-colour	34	LFT422DL-SF	22W LED 4ff FS Glass T8 Tube 6500K G13
14435	60W LED 5ft Oracle Batten HO Tri-colour	34	LFT422WW	22W LED 4ft Glass T8 Tube 3000K G13
14442	60W LED 5ft Oracle Batten EM HO Tri-colour	34	LFT422WW-SF	22W LED 4ft FS Glass T8 Tube 3000K G13
14459	80W LED 6ft Oracle Batten HO Tri-colour	34	LFT524CW	24W LED 5ft Glass T8 Tube 4000K G13
				· · · · · · · · · · · · · · · · · · ·
14466	80W LED 6ft Oracle Batten EM HO Tri-colour	34	LFT524CW-SF	24W LED 5ff FS Glass T8 Tube 4000K G13

Code	Product Description	Cap	Page
LFT524DL-SF	24W LED 5ft FS Glass T8 Tube 6500K	G13	131
LFT524WW	24W LED 5ft Glass T8 Tube 3000K	G13	130
LFT524WW-SF	24W LED 5ft FS Glass T8 Tube 3000K	G13	131
LFT628CW	28W LED 6ft Glass T8 Tube 4000K	G13	130
LFT628CW-SF	28W LED 6ff FS Glass T8 Tube 4000K	G13	131
LFT628DL	28W LED 6ft Glass T8 Tube 6500K	G13	130
LFT628DL-SF	28W LED 6ff FS Glass T8 Tube 6500K	G13	131
LGU105CWCOB	5W LED COB GU10 4000K	GU10	125
LGU105CWCOB-DIM	5W LED Dimmable COB GU10 4000K	GU10	125
LGU105WWCOB	5W LED COB GU10 3000K	GU10	125
LGU105WWCOB-DIM	5W LED Dimmable COB GU10 3000K	GU10	125
LGU10DLWCOB	5W LED COB GU10 6000K	GU10	125
LGU10DLWCOB-DIM	5W LED Dimmable COB GU10 6000K	GU10	125
RBF230/4/M3	Atlanta Downlight Emergency Convers	sion Pack	26
ZPOSHBSMALL	Modular POS Small Header Board		144
ZPOSHBMEDIUM	Modular POS Medium Header Board		144
ZPOSHBLARGE	Modular POS Large Header Board		144
ZPOSATLANTABOARD	Modular POS Atlanta Board		144
ZPOSATLASBOARD	Modular POS Atlas Board		144
ZPOSKRIOSBOARD	Modular POS Krios Board		144
ZPOSLYKOSBOARD	Modular POS Lykos Board		144
ZPOSMELANABOARD	Modular POS Melana Board		144
ZPOSORACLEBOARD	Modular POS Oracle Board		144
ZPOSSAVOCABOARD	Modular POS Savoca Board		144
ZPOSFIRESAFE	Foamex Display Board for Firesafe Dow	nlight .	146
ZPOSSPECTRUM	Foamex Display Board for Spectrum Do	wnlight	146
ZPOSATLANTA	Foamex Display Board for Atlanta Dow	nlight	146
ZPOS-STAND	4-Tier Display Crompton Lamps/Phoeb	e LED	147
ZPOSSMART	Smart Range Display Stand		148
ZPOSLIGHTBAR2019	LED Lamp Display Stand		148
ZTRAVELMUG	450ml Travel Mug		149
ZCARPENCIL	Carpenters Pencil		149
ZWINSTICK	A6 Window Sticker		149
ZDIGPEN	Ball Point Pen		149
ZBAGS2014	Exhibition Bag		149
ZBOTTLEOPENER	Bottle Opener Keyring		149

Product Icon Key

Tables for Luminous Comparison



Approx. rated hours



IP rating tolerence shown



Impact rating





Tuneable white colour temperature



Class 2



Suitable for outdoor use



RGB colour options



Tri-colour select



Non-dimmable



Cool white colour temp.



Fire rating



Indoor use only



Glass retention coating to IEC 61549 standards



Class 1



Warm white colour temp.



Colour temperature options



Beam anale



CRi rating



Operational by touch



Dimmable



Operational by home hub



Emergency Battery Warranty



Suitable for fire rated luminaires



Operational by smart app



Manufacturers Warranty



Colour temperature options



3-hour emergency life



On-Site Warranty



Dimmable and Non-dimmable versions



Lumens per watt efficiency





Tables for Luminous Comparison

The tables below reference the luminous flux (lm) that an LED lamp needs to reach in order to claim equivalence of the incandescent lamp it is replacing.

Non-Directional

Product Type	Watts (W)	Lumens (lm)	Product Type	Watts (W)	Lumens (lm)	Р
Candle	25	249	Round	25	249	G
	40	470		40	470	
	60	806		60	806	

Commission Regulation (EC) No 244/2009 and EU Commission Regulations (EU) No 1194/2012.

umens (lm)	Product Type	Watts (W)	Lumens (lm)
249	GLS	40	470
470		60	806
806		100	1521

Low Voltage Halogen

Directional

Mains Voltage Halogen

Pressed Glass Re	eflecto	rs
Product Type	Watts (W)	Lumens (lm)
PAR16 GU10	20	90
	25	125
	35	200
	50	300

Blown-Glass Refl	ectors	
Product Type	Watts (W)	Lumens (lm)
R50	25	90
	40	170
R64	40	180
	60	300
R80	60	300
	75	350
	100	580

Mains Voltage Halogen

Product Type	Watts (W)	Lumens (lm)
MR16 GU5.3	20	180
	35	300
AR111	35	250
	50	390
	75	640
	100	785

Figures taken from EU

Ν	lo ⁻	tes
1 1	\sim	

Tel: 01274 657 088

Email: sales@cromptonlamps.com Web: www.cromptonlamps.com





Tel: 01274 657 088

Email: sales@cromptonlamps.com Web: www.cromptonlamps.com





Crompton Lamps/Phoebe LED Limited Warranty

For individual warranty details, refer to the original product packaging, or visit our website, www.cromptonlamps.com

Terms & Conditions:

A lamp/luminaire is considered defective or faulty if either of the following occurs:

- It fails before the end of the Rated Life in hours stated on the product box.
- The lumens fall below 70% of the Lumens stated on the product box. This warranty only covers products applied within 'intended' or 'normal use' as defined by:
- The operating conditions are in accordance with the information supplied on the packaging, the product or the Crompton Lamps/Phoebe LED website.
- The burning period must not exceed 4,000 hours per year.
- The ambient temperature never exceeds the operating temperature range of -20°C to 30°C unless otherwise stated on the packaging.
- The relative humidity (RH) in the installation doesn't exceed 80% RH, or exceed the IP rating of the lamp/luminaire if relevant
- The lamp is operated in an open luminaire with a minimum of 10mm spacing around the body of the lamp with the exception of the cap.
- The lamp/luminaire is not subjected to more than the stated switching cycles on the packaging. Switching cycle is defined as the sequence of switching the lamp on and off at set intervals of 30 seconds.
- The electrical installation in which the lamp operates is not subjected to voltage fluctuations in a range exceeding 230V +/- 10%.

This warranty is supplementary to our published standard Terms & Conditions of Sale and is based on ERP performance criteria and lifetime calculations/verification from the user. The warranty is only available within the UK and Ireland. This warranty does not affect the statutory rights of the purchaser.

The warranty period starts from the date the products were purchased/invoiced prior to final installation. The faulty or defective product must be returned to Crompton Lamps along with the receipt and postage paid by the sender. The warranty covers a one for one replacement product if it fails within the warranty period. The company reserve the right to repair or offer a replacement to a similar or better performance at the company's discretion.

The company is not liable for any consequential loss or rectification costs in relation to this warranty, and does not include any removal or re-installation activities, labour costs or expenses. Crompton Lamps reserves the right to carry out an audit of the lighting installation and test the concerned lamps to determine the cause of failure & applicability of the Warranty. At the company's request, access shall be given to the installation in order to carry out the necessary quality inspections to determine the failure cause.

Crompton Lamps reserves the right to make the final decision on the validity of all warranty claims.

Exclusions:

This Warranty does not cover any of the following:

- Damage due to misuse or negligence.
- Failures caused by acts of God / Acts of Terrorism.
- Installations in violation of any applicable standard, code or instruction or incorrect voltage.

Conditions of Sale:

All goods supplied are subject to the company's general conditions of sale which are available on request.

Trade Descriptions:

All descriptions represent only particulars of the goods to which they apply and do not form part of any contract. Due to a policy of continuous development and improvement, Crompton Lamps Limited reserves the right to change the specification and performance data of the products listed without prior notice or public announcement.











DESPATCH



RECEIVE





Carriage Paid Price

£195

Minimum order value of £195 for carriage paid delivery to UK mainland destinations.

Orders under £195 will be subject to a £10.00 small order charge.

Please contact our customer service team for minimum order values and delivery prices to non-UK mainland destinations.



Same Day Despatch

Order Monday - Friday
before 4pm for
Same Day
despatch*.

*We endeavour to despatch all orders received Monday - Friday before 4pm the same day.



Next Day Delivery

All UK mainland orders will be despatched by our

Next Day delivery service*.

*95% of orders are delivered the next working day.

For customers requiring guaranteed next working day delivery, an extra charge will be applied.

Please contact our customer service team for guaranteed next day delivery options and prices.

The above information does not include weekend delivery. Please contact our customer service team if you require a quotation for Saturday delivery

Visit our website and view our full range of lamps and fittings Benefits of signing up:

- O Online ordering
- O Check stock and prices
- O View order history
- O Detailed product information
- O View our comprehensive range





Tel: 01274 657 088

Email: sales@cromptonlamps.com **Web:** www.cromptonlamps.com









Contact Us Crompton Lamps Limited Unit 2 Marrtree Business Park Bowling Back Lane Bradford BD4 8QE

Using Sat Nav? BD4 8TP

General Enquiries: Tel: 01274 657 088 Fax: 01274 657 087

Email: lamps@cromptonlamps.com Web: www.cromptonlamps.com

UK Sales

Tel: 01274 657 088 Fax: 01274 657 087

Email: sales@cromptonlamps.com

Customer Services

Email: sales@cromptonlamps.com

Social Media



Design and Production by Marketing, Crompton Lamps Limited

E. & O. E. © Crompton Lamps Limited 2022.

All rights reserved

Printed in the UK

Crompton Lamps Limited registered in England and Wales No. 05590551





Crompton Lamps/Phoebe LED Lighting Solutions

Crompton Lamps Limited registered in England and Wales No: 05590551

Crompton Lamps Limited Unit 2 Marrtree Business Park Bowling Back Lane Bradford BD4 8QE Tel: 01274 657 088 Fax: 01274 657 087 Email: sales@cromptonlamps.com











